Woodland Campus 🔅 Lake County Campus 🔅 Colusa County Campus **SPRING 2020** Schedule of Classes

A Federally Designated Hispanic Serving Institution (HSI)

Inside this Issue:

Final Exam Schedule2
Colusa County Campus Schedule of Classes14
Lake County Campus Schedule of Classes14
Woodland Campus Schedule of Classes
Lake & Woodland Distance Education Schedule of Classes17
Registration and Enrollment18
Financial Aid 19

NOTICE TO STUDENTS

Beginning Summer 2020:

The Schedule of Classes for the Woodland Campus will no longer be printed. However, for the more remote campuses in Colusa and Lake Counties, schedules will continue to be printed.

WCC wants do our part in preserving our planet, while maximizing technology!





|--|

Policies and Programs......23

President's MessageBack Cover

Calendar / Important Dates......Back Cover

Registration begins ~ November 18,2019 (See back cover for specific priority dates)

Spring 2020 Semester begins ~ January 13, 2020

Your College, Your Future 💠 Tu Colegio, Tu Futuro



FINAL EXAM SCHEDULE

SPRING 2020

Final Exam Dates are May 12-18, 2020

The Final Exam Schedule dates and times are to be determined.

It will be posted to our website soon at www.wcc.yccd.edu.



Use Your

Student E-mail



Because:

Yuba Community College District will use your campus e-mail as a means to communicate with students.

You can create documents using Microsoft Word,

OPEN ENROLLMENT POLICY

All courses, regardless of where offered, are open to members of the public who are otherwise eligible for admission, with the following exceptions:

- Courses that are specifically exempted by statute, including "impacted" allied health programs (Rad Tech, ADN, Psych Tech);
- Courses closed by maximum enrollment of students by the "priority registration" policy;
- Courses with academic requisites that restrict enrollment of academically unqualified students; and

Excel, PowerPoint and OneNote through your e-mail service.

Store up to 1 terabyte of data on OneDrive. Create personal and shared Photo Albums.

- Courses with content that would be a repeat of a course of equivalent or more advanced coursework previously taken by the student (exceptions require counselor evaluation and Dean approval).



ATTEND THE FIRST DAY OF CLASS

Information and expectations presented in the first class meeting are critical to successfully participate in each class. If the class has a WAIT LIST, students enrolled in that class who do not attend the FIRST day may be dropped.

DO NOT ASSUME THAT THE INSTRUCTOR WILL AUTOMATICALLY DROP YOU.

Students are responsible for dropping themselves to qualify for

Colusa County Campus of Woodland Community College

99 Ella Street 🛠 Williams, CA 95987 🛠 (530) 668-2500 🛠 http://wcc.yccd.edu/colusacounty





ADMISSIONS & RECORDS

Monday-Thursday, 8:00am-7:00pm, Friday, 8:00am-3:00pm Phone (530) 668-2500

COUNSELING / ADVISING

Monday-Friday, Various times Please call for an appointment. Phone (530) 668-2500

How to Read

1)

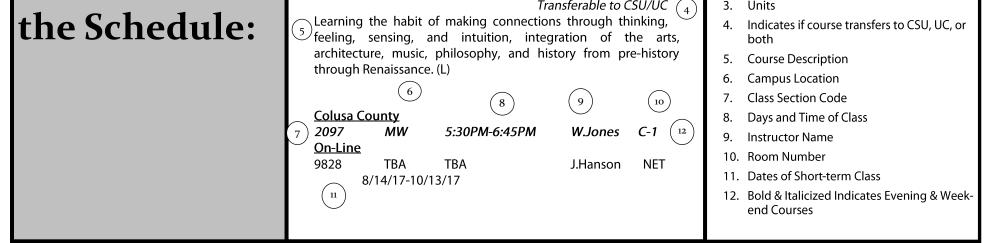
COLUSA COUNTY CAMPUS DIRECTORY

ADMISSIONS & RECORDS		530-668-2500	
FAX		530-668-2519	
CAMPUS OPERATIONS SPECIALIST		530-668-2500	
COUNSELOR		530-668-2504	
OUTREACH LOCATIONS			
Colusa High School C-CHS 901 Colusa Ave - Colusa		Isa	
C-WHS Williams High School 222 11th St - Williams			
	3	1. Department N	ame/Course #

2. Course Title

HUMAN-10 Intro. to Western Humanities 3.0 units

2



This Schedule of Classes is published for informational purposes. Every effort is made to ensure its accuracy; however, the contents should not be regarded as an irrevocable contract between students and the Yuba Community College District. The District reserves the right to correct, modify, or change this document without notice for reasons related to student enrollment, level of financial support, or for any other reason, at the discretion of the District. The District further reserves the right to add to, amend, or repeat any of their rules, regulations, and procedures, consistent with applicable laws. Please be advised, students should review WebAdvisor for the latest schedule of changes prior to registering for courses.



Colusa County Campus — Spring 2020 January 13, 2020 — May 18, 2020

EARLY CHILDHOOD EDUCATION

ADMINISTRATION OF JUSTICE

AJ-11 Criminal Law 3.0 units Transferable to CSU/UC

Broadcast Education

6277 MW 9:00AM-10:15AM L.Deniz C-1 NOTE: This course is offered via interactive broadcast education from the Woodland Campus to the Colusa and Lake County Campuses. Students must attend at the specified days/times.

AJ-14 Criminal Justice Process	3.0 units
	Transferable to CSU

Broadcast Education

10:30AM-11:45AM 5976 MW L.Deniz C-1 **NOTE:** This course is offered via interactive broadcast education from the Woodland Campus to the Colusa and Lake County Campuses. Students must attend at the specified days/times.

AGRICULTURE

Agriculture

AG-45L Principles of Animal Science 4.0 units Transferable to CSU/UC -Unit limit

Williams High School

2118 TTH	4:00PM-5:15PM &	B.Parker	C-WHS
TTH	5:30PM-6:45PM		

ANTHROPOLOGY

ANTHR-1 Intro. to Biological Anthropology 3.0 units Transferable to CSU/UC

Colusa County

6183 TTH 9:00AM-10:15AM P.Dagrossa C-3A

BUSINESS

Accounting

ACCT-1L Prin. of Accounting-Financial 4.5 units				
	Transferable	to CSU/UC -Un	nit limit	
<u>Colusa County</u>				
7748 TTH	5:00PM-6:50PM &	F.Rodgers	С-3В	
Т	7:00PM-8:15PM			

ACCT-9 Business Payroll Procedure	s 3.0 units
T	ransferable to CSU
Broadcast Education	

7845 MW 2:30PM-3:45PM J.Hanson C-1 NOTE: This course is offered via interactive broadcast education from the Lake County Campus to the Colusa and Woodland campuses. Students must attend the specified days/times at the campus in which they are registered.

<u>General Bus</u> GNBUS-56	<u>siness</u> Business Mathematic	:s	3.0	units
Broadcast E	<u>ducation</u>			
7913 TTH	1.00PM-2.12PM	l Hanso	n	C-1

ECE-17 Intro to Children w/ Special Needs 3.0 units			
	Transferable to CSU		
Colusa County 7752 T 6:00PM-8:50PM	E.Lewis C-2		
ECE-27 Teaching in A Divers	e Society 3.0 units Transferable to CSU		
<u>Colusa County</u> 7753 W 6:00PM-8:50PM A	.Cuellar-Marroquin C-2		
ECE-39 Children's Literature	3.0 units Transferable to CSU		
Colusa County 7754 M 6:00PM-8:50PM	M.Kragel C-2		

ECE-42 Infant/Toddler Development 3.0 units

Transferable to CSU Colusa County

7296 TH 6:00PM-8:50PM A.Cuellar-Marroquin C-2 HIST-8 California History

ENGLISH

ENGL-1A College Composition/Reading 4.0 units Transferable to CSU/UC

Colusa County

7759 TTH 10:00AM-11:50AM S.Levy C-2 NOTE: This is a stand-alone section of Engl 1A. It is not combined with an Engl 1X.

ENGL-1A/1X - LINKED COURSES: 1A - College Composition/Reading - 4.0 units 1X - Support for English 1A - 1.0 units

ENGL-1A Description:

Development of analytical reading and the writing of college-level essays, including critical analysis, rhetorical forms, and collegiate research. Prerequisite: Satisfactory completion of ENGL 51 or by placement.

ENGL-1X Description: This course provides additional support and hands-on practice in critical reading and writing instruction for ENGL 1A students. The course focuses on college reading, writing, and academic success strategies, including critical thinking, composition, and grammar conventions.

NOTE: ENGL 1X provides students with a pathway to success in ENGL 1A. The following sections of 1A and 1X are linked courses and <u>must</u> be taken together:

Colusa County

1A 7760 TTH 3:00PM-4:50PM Colusa-Staff C-2 1X 7761 TTH 5:00PM-5:15PM & Colusa-StaffC-2 TTH 5:15PM-5:50PM

ETHNIC STUDIES

ETHN-15 Mexican-American History 3.0 units Transferable to CSU/UC

Colusa County 3822 W 6:00PM-8:50PM C.Jacinto C-1

GEOLOGY

J GEOL-8 Earth Science 3.0 units Transferable to CSU/UC

Colusa County 6188 M 6:00PM-8:50PM T.Thomson C-1

HEALTH

HLTH-1 Health and Life Style Choices 3.0 units Transferable to CSU/UC

Colusa County 5855 MW 4:00PM-5:15PM J.Mabry C-1

HISTORY

3.0 units Transferable to CSU/UC

Colusa County 2929 TTH 8:30AM-9:45AM H.Anderson C-2

HUMAN SERVICES

HUSEV-10 Introduction to Human Services 3.0 units Transferable to CSU

Colusa County 5074 T 6:00PM-8:50PM Colusa-Staff C-1

MATHEMATICS

MATH-20 College Algebra 5.0 units Transferable to CSU/UC

Colusa County

7756 MW 1:00PM-3:15PM C-2 J.Pyzer

PSYCHOLOGY

PSYCH-41 Lifespan Development 3.0 units Transferable to CSU/UC

Colusa County

SOCIOLOGY

SOCIL-2 Social Problems	3.0 units
	Transferable to CSU/UC

Broadcast Education

1:00PM-2:15PM 7843 MW N.Kirschner C-1

NOTE: This course is offered via interactive broadcast education from the Woodland Campus to the Colusa and Lake County Campuses. Students must attend the specified days/times at the campus in which they are registered.

NOTE: This course is offered via interactive broadcast education from the Lake County Campus to the Colusa and	
Woodland campuses. Students must attend the specified days/times at the campus in which they are registered.	¹ <u>Colusa Co</u> 3960 TTH

GNBUS-72 Intro to Business Info Worker 3.0 units

Broadcast Education

7916 TTH 10:30AM-11:45AM A.Lee C-1 NOTE: This course is offered via interactive broadcast education from the Lake County Campus to the Colusa and Woodland campuses. Students must attend the specified days/times at the campus in which they are registered.

COUNSELING

COUNS-25 Career Planning and Developt 3.0 units Transferable to CSU

Colusa County

7751 MW 9:00AM-10:15AM Colusa-Staff C-2

ENGL-1B Critical Think/Writing	g About Lit Transferable		SPECH-6 S	
Colusa County 3960 TTH 1:00PM-2:15PM	S.Levy	C-2	<u>Colusa Cou</u> 4109 F	Tr <mark>یnty</mark> 9:00AM-11:50AM
ENGLISH FOR SPE OTHER LANGUAGES — ESOL-530 Integrated Engl Lan	"NON-CREE	DIT″ - 0.0 units	STAT-1 Int	STATISTICS roduction to Statistic <i>T</i> r
<u>Colusa County</u> 6187 MW 6:00PM-8:15PM	P.Dilley	C-3A	Colusa Cou 7762 M W W	<u>unty</u> 9:00AM-11:15AM & 9:00AM-9:50AM & 10:00AM-11:15AM

STAT-100 Algebra Supt-Intro Stat Methods 1.0 units Colusa County 7763 MW 11:30AM-11:45AM & J.Pyzer C-3A MW 11:45AM-12:20PM

The WCC Catalog is your reference document for detailed degree, course or college information.

Please visit wcc.yccd.edu/academics/catalog to view or download the WCC Catalog.

SPEECH

roup Communication 3.0 units

Transferable to CSU/UC

J.Pyzer

C-3A

AM-11:50AM A.Paez C-1

STATISTICS

ion to Statistical Methods 4.0 units Transferable to CSU/UC

Lake County Campus of Woodland Community College

15880 Dam Road Extension 🛠 Clearlake, CA 95422 🛠 (707) 995-7900 🛠 http://lcc.yccd.edu





ADMISSIONS & RECORDS

Monday-Thursday, 8:00am-6:00pm, Friday, 8:00am-4:30pm

Phone (707) 995-7900 https://lcc.yccd.edu/admissions

LEARNING RESOURCE CENTER

Monday-Thursday, 8:00am-5:00pm, Friday, 8:00am-3:30pm Phone (707) 995-7317 — Location: Room 142A, Building 100 https://lcc.yccd.edu/academics/lrc

LIBRARY

Monday-Thursday 9:30am-6:00pm, Friday 8:00am-4:30pm Phone (707) 995-7915 — Location: Room 156B, Building 100 (upstairs) https://lcc.yccd.edu/academics/library

LAKE COUNTY CAMPUS DIRECTORY

General Information	(707) 995-7900
Admissions & Records	(707) 995-7926
Aromas Cafe	(707) 995-4804
Bookstore	(707) 995-7924
Child Development Center	(707) 995-7909
Counseling	(707) 995-7901
DSP&S	(707) 995-7910
DSP&S TTY	(707) 995-4183
EOP&S/CARE/CalWORKs	(707) 995-7912
Financial Aid	(707) 995-7923
Learning Center	(707) 995-7317
Library	(707) 995-7915







Lake County Campus

	Building 5 Malatana and 6 Operating 5 addited		Classica 002
1	Building E Maintenance & Operations Facility	16	Classroom 902
2	Bus Stop	17	Classroom 903
3	Building 100 - Administration, Student Services, LRC,	18	Classroom 904
	Library and Media Services	19	Classroom 905
4	Building 200 - Culinary Arts/Aromas Restaurant	20	Classroom 906
5	Building 500 - Welding Shop	21	Classroom 907
6		22	Classroom 908
7	Building 401 – Student Lounge	23	Building 604
8	Building 400 – Business / Computer Lab	24	Classroom 605
9	Building 402 – Faculty / Adjunct Offices Restrooms	25	Building 800
10	Faculty / Staff Parking	26	Classroom 601
11	Lower Level Parking	27	Building 602 – Workforce Lake
12	Student Bookstore	28	Classroom 603
13	Building 801 Childcare Development Center	29	Upper Parking Lot
14			
15	Classroom 901		
12 13 14	Student Bookstore Building 801 Childcare Development Center Building 700 – Science / Early Childhood Education	28	Classroom 603





Lake County Campus — Spring 2020 January 13, 2020 — May 18, 2020

ADMINISTRATION OF JUSTICE	BIOL-24 Human Biology3.0 unitsBCA-64 Microsoft Word II1.0 units
AJ-11 Criminal Law 3.0 units	Transferable to CSU/UC -Unit limit
Transferable to CSU/UC Broadcast Education	Lake County Campus Lake County Campus 6232 TTH 1:00PM-2:15PM A.Miller K905A 5937 TTH 2:30PM-3:05PM & Lake-Staff Lake-Staff K400A
6279 MW 9:00AM-10:15AM L.Deniz K908A	TTH 3:05PM-3:50PM BUSINESS 01/13/20 to 03/13/20
NOTE: This course is offered via interactive broadcast	Accounting
	ACCT-2L Prin. of Accounting-Managerial 5.0 units BCA-66 Microsoft Outlook 1.0 units
days/times.	Transferable to CSU/UC Lake County Campus
Broadcast Education	3592 TTH 8:30AM-10:20AM & J.Hanson K901A 6938 MW 10:30AM-11:05AM & A.Lee K400A MW 11:05AM-12:00PM
AJ-14 Criminal Justice Process 3.0 units Transferable to CSU	TTH 10:30AM-11:45AM K902B 03/16/20 to 05/13/20
5975 MW 10:30AM-11:45AM L.Deniz K908A	ACCT-3 Computerized Accounting 3.0 units
NOTE: This course is offered via interactive broadcast education from the Woodland Campus to the Colusa and Lake	
County Campuses. Students must attend at the specified	
days/times.	ACCT-9 Business Payroll Procedures 3.0 units 02/16/20 to 05/141 2:50 M 3.05 M 4 Cake Stan R400A
AGRICULTURE Environmental Horticulture	Transferable to CSU 03/16/20 to 05/18/20
ENVHR-20 Fund of Environ Horticulture 3.0 units	Lake County Campus 7940 MW - 220DM 245DM - HUbrean - Koool General Business
Transferable to CSU/UC	7840 MW 2:30PM-3:45PM J.Hanson K908A GNBUS-11 Principles of Management 3.0 units NOTE: This course is offered via interactive broadcast Transferable to CSU
<u>On-Line</u> 9391 TBA TBA C.Frederick NET	education from the Lake County Campus to the Colusa and On-Line
	Woodland campuses. Students must attend the specified OffEnre days/times at the campus in which they are registered. 9919 TBA TBA A.Lee NET
ANTHROPOLOGY ANTHR-1 Intro. to Biological Anthropology 3.0 units	ACCT-50 General Accounting 3.0 units GNBUS-18 Business Law 3.0 units
Transferable to CSU/UC	Lake County Campus Transferable to CSU/UC C210 NW 100DM 215DM
Lake County Campus 6222 T 1:00PM-3:50PM D.Prather K-715	6210 MW 1:00PM-2:15PM J.Hanson K901A <u>On-Line</u> 9920 TBA TBA A.Lee NET
	Business Computer Applications BCA-15 Business Computer Appl-Beg 3.0 units GNBUS-21 Business Communications 3.0 units
ANTHR-2 Cultural Anthropology 3.0 units Transferable to CSU/UC	Transferable to CCU
Lake County Campus	Lake County Campus <u>On-Line</u>
7769 T 9:00AM-11:50AM D.Prather K-715	7788 TTH 8:20AM-9:25AM & A.Hillix K400A 9921 TBA TBA A.Lee NET TTH 9:25AM-10:10AM
6227 W 6:00PM-8:50PM M.Sharlow K-715	7787 T 5:00PM-7:15PM & J.Pyzer K400A GNBUS-56 Business Mathematics 3.0 units
ANTHR-3 Introduction to Archaeology 3.0 units Transferable to CSU/UC	T 7:30PM-8:45PM Lake County Campus
Lake County Campus	BCA-37 Microsoft Access II 1.0 units 6245 TTH T:00PM-2:15PM J.Hanson K908A
6228 W 9:00AM-11:50AM D.Prather K-715	Transferable to CSU NOTE: This course is offered via interactive broadcast Lake County Campus Transferable to CSU NOTE: This course is offered via interactive broadcast
ART	5934 TH 5:30PM-6:35PM & S.Silsby K400A Woodland campuses. Students must attend the specified days/times at the campus in which they are registered.
ART-9A Beginning Painting 3.0 units	ТН 6:35РМ-8:35РМ
Transferable to CSU/UC Middletown Art Center	
7770 TTH 5:00PM-5:40PM & L.Kaplan K-MAC	BCA-38 Microsoft Access III 1.0 units Lake County Campus Transferable to CSU 7914 TTH 10:30AM-11:45AM A.Lee K908A
TTH 5:40PM-7:50PM NOTE: Class will be held at the Middletown Art Center, 21456	Transferable to CSU 7914 TTH 10:30AM-11:45AM A.Lee K908A Lake County Campus NOTE: This course is offered via interactive broadcast
Hightway 175, Middletown, CA 95461	5935 TH 5:30PM-6:45PM & S.Silsby K400A education from the Lake County Campus to the Colusa and
BIOLOGY	TH6:45PM-8:55PMWoodland campuses. Students must attend the specified days/times at the campus in which they are registered.03/16/20 to 05/18/20days/times at the campus in which they are registered.
BIOL-4 Human Anatomy 4.0 units	BCA-59 Computer Literacy 1.0 units CHEMISTRY
Transferable to CSU/UC Lake County Campus	CHEM-2A Introductory Chemistry 5.0 units
3659 MW 8:30AM-9:20AM & A.Miller K-705	Lake County Campus Transferable to CSU/UC -Unit limit 5936 MW 10:30AM-11:05AM & A.Lee K400A Lake County Campus
MW 9:30AM-12:20PM	MW 11:05AM-12:00PM 5928 TTH 1:00PM-2:50PM & M.Dye K-705
BIOL-6 Introductory Microbiology 4.0 units	01/13/20 to 03/13/20 TTH 3:00PM-4:15PM
Transferable to CSU/UC Lake County Campus	BCA-60 Computer Keyboarding 3.0 units
3660 MW 1:00PM-1:50PM & A.Miller K-705	Lake County Campus
MW 2:00PM-4:50PM	6220 MW 5:30PM-6:20PM & J.Pyzer K902B MW 6:30PM-7:45PM
BIOL-15 Bioscience 4.0 units	
<i>Transferable to CSU/UC -Unit limit</i> <u>Lake County Campus</u>	
3655 TTH 9:00AM-10:15AM & A.Miller K-705	
TTH 10:30AM-11:45AM	

The WCC Catalog is your reference document for detailed degree, course or college information.

Lake County Campus — Spring 2020

COOPERATIVE WORK EXPERIENCE		ENGL-1B Critical Think/Writing About Lit. 3.0 units
ATTENTION: Attendance at a Work Experience Orientation is required. See page 18 for dates and times.	Lake County Campus4775F1:00PM-1:50PM & Lake-Staff209B	Transferable to CSU/UC Lake County Campus
CWEE-44A 1st Sem General Work Exp. v1.0 units	NOTE: Lab hours are to be arranged at various catering events.	y 3725 TTH 1:00PM-2:15PM G.Jones K906A ENGL-36 American Ethnic Voices 3.0 units
Transferable to CSU	CUL-80 Food Service Operations/Mnement2.0 units	Transferable to CSU/UC Lake County Campus
3693 TBA TBA K.Boles-Cravea K-TBA1 NOTE: Attendance at a work experience orientation is	Lake County Campus3776 F10:00AM-11:50AMLake-Staff209B	5931 MW 10:30AM-11:45AM G.Jones K906A
required. See page 18 for dates/times. CWEE-44B 2nd Sem General Work Exp. v1.0 units Transferable to CSU	EARLY CHILDHOOD EDUCATION ECE-18 Introduction to Curriculum 3.0 units Transferable to CSU	ENGLISH FOR SPEAKERS OF OTHER LANGUAGES - "NON-CREDIT" - J ESOL-520 Integrated English LangSkills 2 0.0 units
Lake County Campus 3694 TBA TBA K.Boles-Cravea K-TBA1	Lake County Campus 6234 T 6:00PM-8:50PM L.Daly K-715	Lake County Campus
NOTE: Attendance at a work experience orientation is <u>required</u> . See page 18 for dates/times.	ECE-1C Positive Social Develop Young Child3.0 units	
CWEE-44C 3rd Sem. General Work Exp. v1.0 units Transferable to CSU		Lake County Campus 6244 TTH 9:00AM-11:15AM E.Penner 150B
Lake County Campus3695 TBATBAK.Boles-CraveaK-TBA1	ECE-10 Health, Safety, and Nutrition 3.0 units	
NOTE: Attendance at a work experience orientation is <u>required</u> . See page 18 for dates/times.	Transferable to CSLLake County Campus5929 TH3:00PM-5:50PML.DalyK-715	⁷ ETHN-5 Introduction to Chicana/O Culture 3.0 units <i>Transferable to CSU/UC</i>
	ECE-17 Intro to Children With Special Needs3.0 units	
Lake County Campus3696 TBATBAK.Boles-CraveaK-TBA1	On-Line TRA E Bobieson NET	FTHN-6 History Race/Ethnicity in America 3.0 units <i>Transferable to CSU/UC</i>
NOTE: Attendance at a work experience orientation is <u>required</u> . See page 18 for dates/times.	9925TBATBAE.RobinsonNETECE-27Teaching in A Diverse Society3.0 units	Lake County Campus 6304 TH 9:00AM-11:50AM E.Garay K601A
CWEE-45A Occup. Work Exp-Volunteer v1.0 units Transferable to CSU	Transferable to CSL Lake County Campus	GEOLOGY
Lake County Campus3709 TBATBAK.Boles-CraveaK-TBA1	5930 W 6:00PM-8:50PM L.Daly K-715	GEOL-10L Physical Geology 4.0 units Transferable to CSU/UC
NOTE: Attendance at a work experience orientation is <u>required</u> . See page 18 for dates/times.	Transferable to CSU/UC	Lake County Campus 5933 S 9:00AM-11:50AM & Lake-Staff K-715 S 1:00PM-3:50PM
CWEE-45B Occup. Work Experience–Paid v1.0 units Transferable to CSU	Lake County Campus6235 M6:00PM-8:50PML.DalyK-715	HEALTH HLTH-1 Health and Life Style Choices 3.0 units
Lake County Campus3710 TBATBAK.Boles-CraveaK-TBA1	ECE-45 Practicum in Early Childhood Educ. 3.0 units Transferable to CSL	Transferable to CSU/UC
NOTE: Attendance at a work experience orientation is <u>required</u> . See page 18 for dates/times.	6238 TH 6:00PM-8:50PM & L.Daly K-715	6940 TTH 10:30AM-11:45AM G.Hicks K905A
	NOTE: Lab hours are to be arranged with instructor and employer. Lecture will meet in person on Jan. 16, Feb. 6, Mar 5, Apr. 9, 30 and May 14.	HLTH-13 Nutrition and Life Fitness 3.0 units Transferable to CSU/UC Lake County Campus
Transferable to CSU/UCLake County Campus3684F9:00AM-12:20PMI.LarsenK904A	ECONOMICS ECON-1A Elementary Economics-Macro 3.0 units	6941 F 9:00AM-12:20PM E.Weiss K-715
01/31/20 to 05/15/20	Transferable to CSU/UC On-Line	HISTORY
COUNS-25 Career Planning Development 3.0 units Transferable to CSU		HIST-17B United States History II 3.0 units Transferable to CSU/UC
Lake County Campus5927 MW8:20AM-9:35AMV.FosterK904A	Transferable to CSU/UC Lake County Campus	Lake County Campus 4062 TH 1:00PM-3:50PM T.Weiper K907A
CULINARY ARTS CUL-73 Sanitation, Safety, and Storage 1.0 units	6240 MW 9:00AM-10:15AM Lake-Staff K901A	HUMANITIES HUMAN-10 Intro. to Western Humanities 3.0 units
Lake County Campus	ENGLISH ENGL-1A College Composition and Reading4.0 units	Transferable to CSU/UC
3761 F 9:00AM-9:50AM Lake-Staff 209B	Transferable to CSU/UC 7831 TTH 5:30PM-7:20PM Lake-Staff K908A	9922 TBA TBA H.Anderson NET
CUL-74 Intro to Baking and Pastry 3.0 units Lake County Campus	NOTE: This is a stand-alone section of Engl 1A. It is no combined with an Engl 1X.	Transferable to CSU/UC
3764 M 4:00PM-4:50PM & A.Pleskaczewski 209B MW 5:00PM-7:50PM	ENGL-1A/1X - LINKED COURSES: 1A - College Composition/Reading - 4.0 units	9923 TBA TBA H.Anderson NET
CUL-75 Advanced Baking and Pastry 3.0 units	1X - Support for English 1A - 1.0 units ENGL-1A Description:	HUMAN SERVICES HUSEV-11 Understand Diverse Populations 3.0 units Transferable to CSU
Lake County Campus 3765 T 4:00PM-4:50PM & A.Pleskaczewski 209B TTH 5:00PM-7:50PM	Development of analytical reading and the writing of college-level essays, including critical analysis, rhetorical forms, and collegiate research. Prerequisite: Satisfactory completion of ENGL 51 or by placement.	Lake County Campus6942 T1:00PM-3:50PMS.HarrisK601A
CUL-76 Intro to Culinary Operations 8.0 units	ENGL-1X Description: This course provides additional support and hands-on practice in critical reading and	HUSEV-21 Intro Phys/Psych Effect Drug Abuse3.0 units Transferable to CSU
Lake County Campus 3766 M 9:00AM-11:50AM & R.Cabreros 209B TWTH 9:00AM-1:50PM	writing instruction for ENGL 1A students. The course focuses on college reading, writing, and academic success strategies, including critical thinking, composition, and grammar conventions	Lake County Campus 3796 T 6:00PM-8:50PM S.Wilson K601A
CUL-77 Advanced Culinary Operations 7.0 units	grammar conventions. NOTE: ENGL 1X provides students with a pathway to success in ENGL 1A. The following sections of 1A and 1X	HUSEV-23 Legal/Ethical Aspects of Husev 3.0 units Transferable to CSU Lake County Campus
Lake County Campus3767 M12:00PM-1:50PM & R.Cabreros209BTUTU 0 0000001 50PM	are linked courses and <u>must</u> be taken together: Lake County Campus	6943 M 6:00PM-8:50PM D.Harris K601A
TWTH 9:00AM-1:50PM CUL-78 Intro to Catering 'Event Hospitality 2.0 units	1A 7826 MW 1:00PM-2:50PM G.Jones K906A 1X 7830 MW 3:00PM-3:15PM & G.Jones K906A	HUSEV-25 Basic Counseling and Theory 3.0 units Transferable to CSU Lake County Campus
Lake County Campus 3793 F 12:00PM-12:50PM & Lake-Staff 209B NOTE: Lab hours are to be arranged at various catering events.	MW 3:15PM-3:50PM 1A 7827 TTH 3:00PM-4:50PM G.Jones K906A 1X 7828 TTH 5:00PM-5:15PM & G.Jones K906A TTH 5:15PM-5:50PM	6944 W 6:00PM-8:50PM E.Robinson K601A HUSEV-26B Adv Supervised Field Wk Pract 5.0 units

LAKE COUNTY CAMPUS - SPRING 2020

Lake County Campus — Spring 2020

Transferable to CSU	POLITICAL SCIENCE	SPEECH
Lake County Campus	POLSC-1 Intro. to American Government 3.0 units	SPECH-1 Public Speaking 3.0 units
6275 M 4:00PM-5:15PM & D.Orpustan-Love K601A NOTE: Internship required for practicum. Lab/Practicum	Transferable to CSU/UC	Transferable to CSU/UC Lake County Campus
hours to be arranged with employer and instructor.	6265 TH 6:00PM-8:50PM T.Weiper K907A	
HUSEV-32 Relation Addiction/Co-Depeny 1.0 units	PSYCHOLOGY	STATISTICS
Transferable to CSU	PSYCH-7 Research Methods in Psychology 3.0 units	
Lake County Campus 6946 TH 6:00PM-7:50PM S.Wilson K601A	Transferable to CSU/UC Lake County Campus	
03/16/20 to 05/18/20	6440 TTH 3:00PM-4:15PM C.Kosmitzki K901A	Lake County Campus 6952 T 9:00AM-11:15AM & M.Papin K904A
		TH 9:00AM-9:50AM & K902B
LEARNING SKILLS	PSYCH-22 Social Psychology 3.0 units	TH 10:00AM-11:15AM
LEARN-502 Academic Assist & Tutoring 0.0 units	Transferable to CSU/UC	
Lake County Campus	Lake County Campus6961 W1:00PM-3:50PMM.Hoskins K905A	W 1:00PM-1:50PM & K902B
3750 TBA TBA & G.Jones K142A		W 2:00PM-3:15PM K904A
NOTE: Hours are to be arranged with instructor.	PSYCH-41 Lifespan Development 3.0 units	6956 T 5:00PM-7:15PM & J.Pyzer K904A TH 5:00PM-5:50PM & K902B
LEARN-520 Beg. Basic Academic Skills 0.0 units	Transferable to CSU/UC	TH 6:00PM-7:15PM
Lake County Campus	<u>On-Line</u> 9924 TBA TBA T.Sasano NET	
6250 MW 9:00AM-9:50AM & E.Penner 150B	9924 IDA IDA I.Sasano Nei	STAT-100 Algebra Supt-Intro Stats Method 1.0 units
MW 10:00AM-11:15A		Lake County Campus
6945 MW 6:00PM-6:50PM & K.Boles-Cravea150B	Transferable to CSU/UC	6954 TTH 1:00PM-1:15PM & M.Papin K902B
МШ 7:00РМ-8:15РМ	Lake County Campus	TTH 1:15PM-1:50PM
LEARN-521 Interm. Basic Academic Skills 0.0 units		6955 MW 3:30PM-3:45PM & M.Papin K902B MW 3:45PM-4:20PM
Lake County Campus	SOCIOLOGY	6953 TTH 7:30PM-7:45PM & J.Pyzer K902B
6251 MW 11:25AM-12:15PM & E.Penner 150B	SOCIL-1 Introduction to Sociology 3.0 units Transferable to CSU/UC	ТТН 7:45РМ-8:20РМ
MW 10:00AM-11:15AM	Lake County Campus	THEATRE ARTS
6252 MW 8:25PM-9:15PM & K.Boles-Cravea 150B MW 7:00PM-8:15PM	6267 TTH 10:30AM-11:45AM D.Harris K904A	THART-1 Theatre Appreciation 3.0 units
		Transferable to CSU
MATHEMATICS	SOCIL-2 Social Problems 3.0 units Transferable to CSU/UC	Lake County Campus
MATH-52 Intermediate Algebra 4.0 units	Broadcast Education	6949 W 1:00PM-4:20PM J.Tomlinson K-715 01/27/20 to 05/18/20
Lake County Campus	7844 TTH 9:00AM-10:15AM N.Kirschner K908A	
6258 MW 10:00AM-11:50AM M.Papin K603A		WELD 52 One Acetulana Welding 2.0 units
MATH 101 Flamentam Alexberry 4.0 1	education from the Woodland Campus to the Colusa and Lake County Campuses. Students must attend the specified	WELD-52 Oxy-Acetylene Welding 2.0 units
MATH-101 Elementary Algebra 4.0 units	days/times a the campus in which they are registered.	Lake County Campus
Lake County Campus	SPANISH	6268 TTH 4:30PM-4:55PM & D.HubbardK500A TTH 4:55PM-6:20PM
6253 TTH 3:30PM-5:20PM M.Papin K603A	SPAN-2 Elementary Spanish II 4.0 units	ТТН 4:55РМ-6:20РМ
MUSIC	Transferable to CSU/UC -Unit limit	WELD-53 Advanced Arc Welding 3.0 units
MUSIC-3 Music Appreciation 3.0 units	Lake County Campus	Lake County Campus
Transferable to CSU/UC	4201 TTH 5:00PM-6:50PM J.Churchill K905A	6950 W 4:30PM-6:20PM & D.Wieman K500A
Lake County Campus		W 6:30PM-9:20PM
6947 MW 3:00PM-4:15PM S.Cunningham K907A		WELD-54 GMAW/GTAW Production Welding 4.0 units
		-

Dual Enrollment



Partnerships with Area High Schools

Woodland Community College continues to offer dual enrollment partnerships with Esparto High School, Lower Lake High School, Middletown High School, Pierce High School, Maxwell High School and Williams Junior and Senior High School. According to The Research and Planning Group of California Community Colleges (The RP Group), dual enrollment is "an opportunity to complete collegelevel coursework to earn college credits while they are pursuing their high school diploma." Some of the benefits cited by The RP Group include:



Lake County Campus

TTH

6951 TTH 6:30PM-7:45PM &

8:00PM-9:15PM

D.HubbardK500A

- effective method to help students complete high school and begin college.
- effective transition to college-level work.
- chance to address skills gaps, build study skills, and increase overall academic preparation.
- chance to explore careers and college majors.
- classes to be held during high school hours on high school campuses.

Note: Enrollment fees for high school students who have parental and principal approval and are enrolling in fewer than 11 units may be waived.

GRADUATION ~ DEADLINE FOR GRADUATION PETITIONS IS APRIL 15, 2020


Students planning to graduate from Woodland Community College must complete and submit a graduation petition to Admission and Records by April 15, 2020.

Any questions pertaining to the completion of the Graduation Application may be directed to a counselor.

Woodland Community College

2300 East Gibson Road 🛠 Woodland, CA 95776 🛠 (530) 661-5700 🛠 http://wcc.yccd.edu





Woodland Campus-Learning Resources HOURS OF OPERATION

Library

Monday-Thursday 7:45am-7:00pm, Friday 7:45am-3:30pm Phone 530-661-5740 Location: Room 813, Building 800 Email: wcclibrary@yccd.edu

MESA Center

Mathematics, Engineering, Science Achievement Appointments: Mon.-Thurs., 8:00am-2:00pm Phone 530-668-2550 Location: Building 800, Room 817 http://wcc.yccd.edu/student/MESA/Default

Tutoring Center

MTWTH: Appointments: 8:00am-7:00pm / Drop-ins:9:00am-6:00pm Drop-ins: Fri., 9:00am-2:00pm Phone: 530-661-5733 Location: Building 800, Room 817 wcc.yccd.edu/student/successcenter

Reading and Writing Center (RAWC)

Appointments: Mon.-Thurs., 8:00am-7:00pm Drop-ins: Fri., 9:00am-2:00pm Phone 530-661-5716 Location: Building 800, Room 816 wcc.yccd.edu/student/successcenter

Woodland Campus Directory

Administration	(530) 661-5711
Admissions & Records	(530) 661-5720
Associated Student Government (ASWCC)	(530) 661-5785
Bookstore	(530) 661-5790
CalWORKS	(530) 668-3681
Campus Police	(530) 661-5722
Career Center	(530) 661-5777
Child Development Center	(530) 661-5773
Colusa County Campus	(530) 668-2500
Cooperative Work Experience	(530) 668-3696
Counseling	(530) 661-5703
Dean, Instruction	(530) 661-5714
Dean, Student Services	(530) 661-4201
Dean, Student Success & Institutional Effectiveness	(530) 668-2536
DSPS	(530) 661-5797
EOP&S/CARE	(530) 661-5728
Financial Aid	(530) 661-5725
Foster & Kinship Care	(530) 661-5772
Learning Resource Center/Library	(530) 661-5740
MESA	(530) 668-2550
Reading and Writing Center	(530) 661-5716
Student Health Services	(530) 661-7758
Transfer Center	(530) 661-5703
TRIO-SSS & TRIO-SSS-ESL	(530) 661-2285
Tutoring Center	(530) 661-5733
Veterans Services	(530) 661-5704







Student Eligibility

WCC's Food Pantry is available to all enrolled WCC students who are in need. No documentation needed. Students just need to sign-in with their WCC student ID. Students are able to access the pantry twice per month.

To Access Food Pantry Services:

WCC students can go to Food Pantry in Student Services Building 700, Room 763 during hours of operation. Please "bring your own bag" as the pantry has a limited supply.



Building 700

- Administration Dean of Student Services President's Office Dean of Student Suc Vice President's Office Admissions and Records Dean of Instruction Assessment Lab Associated Students (ASWCC) CalWORKs CARE Career Center Multicultural Enrichment Ctr Counseling DSP&S EOPS Financial Aid
 - Student Health Services Transfer Center University Representatives Veterans Affairs

Building 800

Classrooms Community Room Distributive Education Library Open Media Lab Student Success Center

TRiO Programs

Building 1000

Child Development Center

Ag-Plant Science Building 600

Building 100

Administration

Academic Senate

Student Lounge

Building 200

Building 300

Campus Police Classrooms

Nursing Lab

Geology Lab

Building 400

Classrooms

Bookstore

Director of Maintenance

Mail Room / Receiving

Food Vending

Biology Labs Chemistry Labs

Classroom Faculty Offices

Information Technologies

 MESA Center • Reading & Writing Center (RAWC) Tutoring Center



January 13, 2020 — May 18, 2020

	MINISTRATION (JE IUSTICI	F	AC AF Dr	inciples of	Animal Sc	ionco	3.0 units		ANTHROPO	IOGY	
AJ-1 Ethics in	the Criminal Just			AG-45 PI	incipies of	Animal Sci			ANTHR-1	Intro. to Biological A		3.0 units
			e to CSU/UC	Woodland	d-Campus	nunsierui	510 10 250, 02				Transferable to	
Woodland-Ca				7907 MW		M-11:45AM	A B.Asmus	W-401	<u>Woodland</u>	-Campus		
7900 TTH	10:30AM-11:45AM	L.Deniz	W-302	<u>On-Line</u>					6223 MW	8:30AM-9:45AM	T.Johansen	W-805
				9537	TBA	TBA	B.Asmus	WNET				
AJ-10 Intro. t	o Criminal Justice		3.0 units						ANTHR-2	Cultural Anthropolo		.0 units
		Transferable	e to CSU/UC	AG-45L P	rinciples o	f Animal Se	cience	4.0 units			Transferable to	o CSU/UC
Woodland-Ca						Transfera	ble to CSU/UC	-Unit limit				
4006 TTH	9:00AM-10:15AM	L.Deniz	W-301	Woodland 7908 MW		M-11:45AN	1 & B.Asmus	W-401	4227 TTH	2:30PM-3:45PM	T.Johansen	W-808
AJ-11 Crimin	al Law		3.0 units	W		M-2:50PM			ANTHR-3	Introduction to Arch	naeology 3	.0 units
		Transferabl	e to CSU/UC	NOTE: Lab	s may be h	neld off can	mpus at UC Da	ivis and/or			Transferable to	o CSU/UC
Woodland-Ca	<u>impus</u>			other fac			ust provide	their own	<u>Woodland</u>	<u>-Campus</u>		
5280 MW	9:00AM-10:15AM	L.Deniz	W-314	transportat	tion to and fr	om off-camp	pus labs.		4282 TTH	4:00PM-5:15PM	T.Johansen	W-808
NOTE: This co	ourse is offered vi	a interactiv	'e broadcast									
education from	ourse is offered vi the Woodland Camp	ous to the Co	lusa and Lake	Environm	ental Hort	<u>iculture</u>				ART		
County Campu	ses. Students must a	attend the sp	pecified days/	ENVHR-20) Fund of I	invironme	ntal Hort.	3.0 units	ART-1A H	istory of Art – I	3	.0 units
times at the can	npus in which they ar	e registered.					Transferable	to CSU/UC		•	Transferable to	o CSU/UC
				<u>On-Line</u>			<u> </u>		Woodland	-Campus		
AJ-14 Crimin	al Justice Process		ste annes	9391	TBA	TBA	C.Frederic	ck NET	2140 MW		J.Montiel	W-848
		Transfei	rable to CSU									
<u>Noodland-Ca</u>				Plant Scie		\ A /		20 ¹ -	ART-1C H	istory of Art – III	3	.0 units
5281 MW	10:30AM-11:45AM	L.Deniz	W-314	PLSCI-12	California	Water		3.0 units		,	Transferable to	
NOTE: This c	ourse is offered v	ia interactiv	/e broadcast				Transfera	ble to CSU	Woodland	-Campus		
education from	ourse is offered v the Woodland Camp	ous to the Co	lusa and Lake	<u>On-Line</u>					6349 MW		J.Montiel	W-851
County Campu	ses. Students must a	attend the sp	oecified days/	9839	TBA	TBA	J.Rumsey				2	
imes at the can	npus in which they ar	e registered.		PLSCI-20L	Principle	s of Plant S		4.0 units	ART-5 Art	Appreciation	2	.0 units
						Transfera	ble to CSU/UC	-Unit limit		, ppreclation	Transferable to	
J-15 Crimin	al Investigation		3.0 units						Woodland	-Campus		
		Transfei	rable to CSU	3878 MW	/ 9:00AM-1	0:15AM &	C.Stafford-Bar	ıksW-402	7765 MW		J.Montiel	\ <u>\</u> /_Q/Q
<u> Noodland-Ca</u>	<u>impus</u>				/ 10:30AM-					2.301 10-3.435101	J.MOITUEI	vv-0 4 0
4008 MW	1:00PM-2:15PM	L.Deniz	W-302	6368 TTH	1:00PM-2	:15PM &	C.Stafford-Bar	ıksW-402		ASTRONO		
				TTF	1 2:30PM-3	:45PM						0
	AGRICULTU	IRE							ASIKU-IL	Intro. to Astronomy		
<u>Agriculture</u>				PLSCI-21	Fertilizers	and Plant	Nutrition	3.0 units	\//o = -11 1	Commun	Transferable to	0 (30/06
-	s and Communica	tion	3.0 units				Transfera	ble to CSU	Woodland	<u>-campus</u>	0 1/ 1	14/ 201
-			rable to CSU	<u>On-Line</u>					5/10 1111	0.001 101 7.151 1010	x v.ingassam	VV-301
<u>Voodland-Ca</u>	<u>impus</u>				BA TE	BA	M.Howard	WNET	ТТН	7:30PM-8:45PM		
	10:30AM-11:45AM	M.Dudn	nan W-402								· \/	
				PLSCI-22L	Introduct	tion to Soil	ls -	4.0 units		BIOLOG		
AG-11 Agricu	Itural Accounting		3.0 units			Transfera	ble to CSU/UC	-Unit limit	BIOL-1 Pri	inciples of Biology		.0 units
				Woodland	d-Campus							
		I ranstei	rable to (SU	wooulan	<u>u cu</u> mbus						Transferable to	o CSU/UC
Noodland-Ca	mpus	Transfei	rable to CSU	7853 TTH		1-6:45PM &	& J.Delsol	W-401	<u>Woodland</u>	-Campus		
	•			7853 TTH	1 5:30PN	Л-6:45РМ & Л-8:15РМ	& J.Delsol	W-401	<u>Woodland</u> 4934 MW	I-Campus 1:00PM-2:15PM &	B.Gillespie	W-605
	1 mpus :00AM-10:15AM V				1 5:30PN	1-6:45РМ 8 1-8:15РМ	& J.Delsol		Woodland 4934 MW MW	<u>-Campus</u> 1:00PM-2:15PM & 9:00AM-11:50AM	B.Gillespie	W-605 W-625
'982 TTH 9	:00AM-10:15AM V	Woodland-S	Staff W-402	7853 TTH TTH	H 5:30PN H 7:00PN	И-8:15РМ		W-401 W-402	<u>Woodland</u> 4934 MW	I <u>-Campus</u> 1:00PM-2:15PM & 9:00AM-11:50AM	B.Gillespie	W-605 W-625
'982 TTH 9	•	Woodland-S re	Staff W-402 3.0 units	7853 TTF TTF PLSCI-30	H 5:30PN H 7:00PN	И-8:15РМ	anagement	W-401 W-402 3.0 units	Woodland 4934 MW MW 7886 MW	<u>-Campus</u> 1:00PM-2:15PM & 9:00AM-11:50AM	B.Gillespie	W-605 W-625
'982 TTH 9 AG-12 Comp	:00AM-10:15AM V	Woodland-S re	Staff W-402	7853 TTF TTF PLSCI-30	H 5:30PN H 7:00PN	И-8:15РМ	anagement	W-401 W-402	Woodland 4934 MW MW 7886 MW	<u>-Campus</u> 1:00PM-2:15PM & 9:00AM-11:50AM 1:00PM-2:15PM &	B.Gillespie	W-605 W-625 W-605
982 TTH 9 \G-12 Comp <u>)n-Line</u>	:00AM-10:15AM V uters in Agricultur	Noodland-S re <i>Transfer</i>	Staff W-402 3.0 units rable to CSU	7853 TTH TTH PLSCI-30 <u>On-Line</u>	H 5:30PN H 7:00PN Principles	<i>I-8:15РМ</i> of Pest Ma	anagement Transfera	W-401 W-402 3.0 units ble to CSU	Woodland 4934 MW MW 7886 MW MW	<u>-Campus</u> 1:00PM-2:15PM & 9:00AM-11:50AM 1:00PM-2:15PM &	B.Gillespie B.Gillespie	W-605 W-625 W-605
'982 TTH 9 AG-12 Comp <u>Dn-Line</u>	:00AM-10:15AM V	Noodland-S re <i>Transfer</i>	Staff W-402 3.0 units rable to CSU	7853 TTF TTF PLSCI-30	H 5:30PN H 7:00PN	<i>I-8:15РМ</i> of Pest Ma	anagement	W-401 W-402 3.0 units ble to CSU	Woodland 4934 MW MW 7886 MW MW	I-Campus 1:00PM-2:15PM & 9:00AM-11:50AM 1:00PM-2:15PM & 2:30PM-5:20PM	B.Gillespie B.Gillespie	W-605 W-625 W-605 W-625
7982 TTH 9 AG-12 Comp <u>On-Line</u> 9918	:00AM-10:15AM V uters in Agricultur TBA TBA	Noodland-S re <i>Transfer</i> C.Freder	Staff W-402 3.0 units rable to CSU rick WNET	7853 TTH TTH PLSCI-30 <u>On-Line</u> 9385	H 5:30PN H 7:00PN Principles TBA	1-8:15РМ of Pest Ma ТВА С	anagement Transfera C.Stafford-Bank	W-401 W-402 3.0 units ble to CSU <s td="" wnet<=""><td>Woodland 4934 MW MW 7886 MW MW</td><td>-Campus 1:00PM-2:15PM & 9:00AM-11:50AM 1:00PM-2:15PM & 2:30PM-5:20PM</td><td>B.Gillespie B.Gillespie</td><td>W-605 W-625 W-605 W-625</td></s>	Woodland 4934 MW MW 7886 MW MW	-Campus 1:00PM-2:15PM & 9:00AM-11:50AM 1:00PM-2:15PM & 2:30PM-5:20PM	B.Gillespie B.Gillespie	W-605 W-625 W-605 W-625
7982 TTH 9 AG-12 Comp <u>On-Line</u> 9918	:00AM-10:15AM V uters in Agricultur	Noodland-S re <i>Transfer</i> C.Freder zation	Staff W-402 3.0 units rable to CSU rick WNET 1.0 units	7853 TTH TTH PLSCI-30 <u>On-Line</u> 9385 PLSCI-31	H 5:30PN H 7:00PN Principles TBA	1-8:15РМ of Pest Ma ТВА С	anagement <i>Transfera</i> C.Stafford-Bank	W-401 W-402 3.0 units ble to CSU <s wnet<br="">3.0 units</s>	Woodland 4934 MW 7886 MW MW BIOL-2 Ge Woodland	-Campus 1:00PM-2:15PM & 9:00AM-11:50AM 1:00PM-2:15PM & 2:30PM-5:20PM eneral Zoology -Campus	B.Gillespie B.Gillespie 4 Transferable to	W-605 W-625 W-605 W-625 •.0 units o CSU/UC
7982 TTH 9 AG-12 Comp <u>On-Line</u> 9918 AG-20 Ag Lea	:00AM-10:15AM V uters in Agricultur TBA TBA adership & Organiz	Noodland-S re <i>Transfer</i> C.Freder zation	Staff W-402 3.0 units rable to CSU rick WNET	7853 TTH TTH PLSCI-30 <u>On-Line</u> 9385 PLSCI-31	H 5:30PN H 7:00PN Principles TBA	1-8:15РМ of Pest Ma ТВА С	anagement <i>Transfera</i> C.Stafford-Bank	W-401 W-402 3.0 units ble to CSU <s wnet<br="">3.0 units</s>	Woodland 4934 MW 7886 MW MW BIOL-2 Ge Woodland	-Campus 1:00PM-2:15PM & 9:00AM-11:50AM 1:00PM-2:15PM & 2:30PM-5:20PM eneral Zoology -Campus 8:00AM-8:50AM &	B.Gillespie B.Gillespie 4 Transferable to	W-605 W-625 W-605 W-625 •.0 units o CSU/UC
982 TTH 9 AG-12 Comp <u>On-Line</u> 9918 AG-20 Ag Lea Voodland-Ca	:00AM-10:15AM V uters in Agricultur TBA TBA adership & Organiz	Noodland-S re <i>Transfer</i> C.Freder zation <i>Transfer</i>	itaff W-402 3.0 units rable to CSU rick WNET 1.0 units rable to CSU	7853 TTH TTH PLSCI-30 <u>On-Line</u> 9385 PLSCI-31 <u>On-Line</u>	f 5:30PA f 7:00PA Principles TBA Intro. to St	<i>1-8:15PM</i> of Pest Ma TBA C ustainable	anagement Transfera C.Stafford-Bank Agriculture Transferable	W-401 W-402 3.0 units ble to CSU <s wnet<br="">3.0 units to CSU/UC</s>	Woodland 4934 MW 7886 MW MW BIOL-2 Ge Woodland 7782 TTH	-Campus 1:00PM-2:15PM & 9:00AM-11:50AM 1:00PM-2:15PM & 2:30PM-5:20PM eneral Zoology -Campus 8:00AM-8:50AM &	B.Gillespie B.Gillespie 4 Transferable to	W-605 W-625 W-605 W-625 •.0 units o CSU/UC
7982 TTH 9 AG-12 Comp <u>On-Line</u> 0918 AG-20 Ag Lea Moodland-Ca 5962 THFS	:00AM-10:15AM V uters in Agricultur TBA TBA adership & Organi: 1 <u>mpus</u> 9:00AM-2:50PM E	Noodland-S re <i>Transfer</i> C.Freder zation <i>Transfer</i>	Staff W-402 3.0 units rable to CSU rick WNET 1.0 units	7853 TTH TTH PLSCI-30 <u>On-Line</u> 9385 PLSCI-31	H 5:30PN H 7:00PN Principles TBA	1-8:15РМ of Pest Ma ТВА С	anagement <i>Transfera</i> C.Stafford-Bank	W-401 W-402 3.0 units ble to CSU <s wnet<br="">3.0 units</s>	Woodland 4934 MW 7886 MW MW BIOL-2 Ge Woodland 7782 TTH TTH	-Campus 1:00PM-2:15PM & 9:00AM-11:50AM 1:00PM-2:15PM & 2:30PM-5:20PM eneral Zoology -Campus 8:00AM-8:50AM & 9:00AM-11:50AM	B.Gillespie B.Gillespie 4 Transferable to B.Gillespie	W-605 W-625 W-605 W-625 .0 units o CSU/UC W-625
982 TTH 9 AG-12 Comp <u>On-Line</u> 9918 AG-20 Ag Lea <u>Voodland-Ca</u> 962 THFS	:00AM-10:15AM V uters in Agricultur TBA TBA adership & Organi: 1 <u>mpus</u> 9:00AM-2:50PM E	Noodland-S re <i>Transfer</i> C.Freder zation <i>Transfer</i>	itaff W-402 3.0 units rable to CSU rick WNET 1.0 units rable to CSU	7853 TTH TTH PLSCI-30 <u>On-Line</u> 9385 PLSCI-31 <u>On-Line</u> 9532	H 5:30PA H 7:00PA Principles TBA Intro. to St TBA	1-8:15PM of Pest Ma TBA C ustainable TBA	anagement Transfera C.Stafford-Bank Agriculture Transferable B.Asmus	W-401 W-402 3.0 units ble to CSU <s wnet<br="">3.0 units to CSU/UC WNET</s>	Woodland 4934 MW 7886 MW MW BIOL-2 Ge Woodland 7782 TTH TTH	-Campus 1:00PM-2:15PM & 9:00AM-11:50AM 1:00PM-2:15PM & 2:30PM-5:20PM eneral Zoology -Campus 8:00AM-8:50AM &	B.Gillespie B.Gillespie 4 <i>Transferable to</i> B.Gillespie 4	W-605 W-625 W-605 W-625 •.0 units o CSU/UC W-625
7982 TTH 9 AG-12 Comp Dn-Line 2918 AG-20 Ag Lea AG-20 Ag Lea 3962 THFS 33/05/20 to 03	:00AM-10:15AM V uters in Agricultur TBA TBA adership & Organiz Impus 9:00AM-2:50PM E 3/07/20	Noodland-S re Transfer C.Freder zation Transfer 3.Asmus	Staff W-402 3.0 units rable to CSU rick WNET 1.0 units rable to CSU W-TBA1	7853 TTH TTH PLSCI-30 <u>On-Line</u> 9385 PLSCI-31 <u>On-Line</u> 9532	H 5:30PA H 7:00PA Principles TBA Intro. to St TBA	1-8:15PM of Pest Ma TBA C ustainable TBA	anagement Transfera C.Stafford-Bank Agriculture Transferable B.Asmus	W-401 W-402 3.0 units ble to CSU <s wnet<br="">3.0 units to CSU/UC WNET</s>	Woodland 4934 MW 7886 MW MW BIOL-2 Ge Woodland 7782 TTH TTH BIOL-3 Ge	-Campus 1:00PM-2:15PM & 9:00AM-11:50AM 1:00PM-2:15PM & 2:30PM-5:20PM eneral Zoology -Campus 8:00AM-8:50AM & 9:00AM-11:50AM eneral Botany	B.Gillespie B.Gillespie 4 Transferable to B.Gillespie	W-605 W-625 W-605 W-625 •.0 units o CSU/UC W-625
7982 TTH 9 AG-12 Comp Dn-Line 0918 AG-20 Ag Lea AG-20 Ag Lea 5962 THFS 03/05/20 to 03	:00AM-10:15AM V uters in Agricultur TBA TBA adership & Organiz Impus 9:00AM-2:50PM E 3/07/20	Noodland-S re Transfer C.Freder zation Transfer 3.Asmus	Staff W-402 3.0 units rable to CSU rick WNET 1.0 units rable to CSU W-TBA1 v1.0 units	7853 TTH TTH PLSCI-30 On-Line 9385 PLSCI-31 On-Line 9532 PLSCI-34	H 5:30PA H 7:00PA Principles TBA Intro. to St TBA	1-8:15PM of Pest Ma TBA C ustainable TBA	anagement Transfera C.Stafford-Bank Agriculture Transferable B.Asmus	W-401 W-402 3.0 units ble to CSU <s wnet<br="">3.0 units to CSU/UC WNET</s>	Woodland 4934 MW 7886 MW 7886 MW BIOL-2 Ge Woodland 7782 TTH TTH BIOL-3 Ge	-Campus 1:00PM-2:15PM & 9:00AM-11:50AM 1:00PM-2:15PM & 2:30PM-5:20PM eneral Zoology -Campus 8:00AM-8:50AM & 9:00AM-11:50AM eneral Botany -Campus	B.Gillespie B.Gillespie 4 Transferable to B.Gillespie 4 Transferable to	W-605 W-625 W-625 .0 units o <i>CSU/UC</i> W-625 .0 units o <i>CSU/UC</i>
7982 TTH 9 AG-12 Comp On-Line 9918 AG-20 Ag Lea Moodland-Ca 5962 THFS 03/05/20 to 03 AG-32 Intern	:00AM-10:15AM V uters in Agricultur TBA TBA adership & Organiz Impus 9:00AM-2:50PM E 3/07/20 ship	Noodland-S re Transfer C.Freder zation Transfer 3.Asmus	Staff W-402 3.0 units rable to CSU rick WNET 1.0 units rable to CSU W-TBA1	7853 TTH TTH PLSCI-30 On-Line 9385 PLSCI-31 On-Line 9532 PLSCI-34 On-Line	1 5:30PM 7:00PM Principles TBA Intro. to St TBA Introducti	A-8:15PM of Pest Ma TBA C ustainable TBA on to Plant	anagement Transfera C.Stafford-Bank Agriculture Transferable B.Asmus t Pathology Transfera	W-401 W-402 3.0 units ble to CSU <s wnet<br="">3.0 units to CSU/UC WNET 3.0 units ble to CSU</s>	Woodland 4934 MW 7886 MW 7886 MW BIOL-2 Ge Woodland 7782 TTH TTH BIOL-3 Ge <u>Woodland</u> 4119 TTH	-Campus 1:00PM-2:15PM & 9:00AM-11:50AM 1:00PM-2:15PM & 2:30PM-5:20PM eneral Zoology -Campus 8:00AM-8:50AM & 9:00AM-11:50AM eneral Botany -Campus 1:00PM-1:50PM &	B.Gillespie B.Gillespie 4 Transferable to B.Gillespie 4 Transferable to	W-605 W-625 W-625 .0 units o <i>CSU/UC</i> W-625 .0 units o <i>CSU/UC</i>
7982 TTH 9 AG-12 Comp On-Line 9918 AG-20 Ag Lea Moodland-Ca 6962 THFS 03/05/20 to 03 AG-32 Intern Woodland-Ca	:00AM-10:15AM V uters in Agricultur TBA TBA adership & Organiz Impus 9:00AM-2:50PM E 3/07/20 ship	Noodland-S re Transfer C.Freder zation Transfer 3.Asmus	Staff W-402 3.0 units rable to CSU rick WNET 1.0 units rable to CSU W-TBA1 v1.0 units	7853 TTH TTH PLSCI-30 On-Line 9385 PLSCI-31 On-Line 9532 PLSCI-34	H 5:30PA H 7:00PA Principles TBA Intro. to St TBA	A-8:15PM of Pest Ma TBA C ustainable TBA on to Plant	anagement Transfera C.Stafford-Bank Agriculture Transferable B.Asmus	W-401 W-402 3.0 units ble to CSU <s wnet<br="">3.0 units to CSU/UC WNET 3.0 units ble to CSU</s>	Woodland 4934 MW 7886 MW 7886 MW BIOL-2 Ge Woodland 7782 TTH TTH BIOL-3 Ge	-Campus 1:00PM-2:15PM & 9:00AM-11:50AM 1:00PM-2:15PM & 2:30PM-5:20PM eneral Zoology -Campus 8:00AM-8:50AM & 9:00AM-11:50AM eneral Botany -Campus	B.Gillespie B.Gillespie 4 Transferable to B.Gillespie 4 Transferable to	W-605 W-625 W-625 .0 units o <i>CSU/UC</i> W-625 .0 units o <i>CSU/UC</i>
7982 TTH 9 AG-12 Comp On-Line 9918 AG-20 Ag Lea Moodland-Ca 6962 THFS 03/05/20 to 03 AG-32 Intern Woodland-Ca	:00AM-10:15AM V uters in Agricultur TBA TBA adership & Organiz Impus 9:00AM-2:50PM E 3/07/20 ship	Noodland-S re Transfer C.Freder zation Transfer 3.Asmus Transfer	Staff W-402 3.0 units rable to CSU rick WNET 1.0 units rable to CSU W-TBA1 v1.0 units	7853 TTH TTH PLSCI-30 On-Line 9385 PLSCI-31 On-Line 9532 PLSCI-34 On-Line	1 5:30PM 7:00PM Principles TBA Intro. to St TBA Introducti	A-8:15PM of Pest Ma TBA C ustainable TBA on to Plant	anagement Transfera C.Stafford-Bank Agriculture Transferable B.Asmus t Pathology Transfera	W-401 W-402 3.0 units ble to CSU <s wnet<br="">3.0 units to CSU/UC WNET 3.0 units ble to CSU</s>	Woodland 4934 MW 7886 MW 7886 MW BIOL-2 Ge Woodland 7782 TTH TTH BIOL-3 Ge <u>Woodland</u> 4119 TTH	-Campus 1:00PM-2:15PM & 9:00AM-11:50AM 1:00PM-2:15PM & 2:30PM-5:20PM eneral Zoology -Campus 8:00AM-8:50AM & 9:00AM-11:50AM eneral Botany -Campus 1:00PM-1:50PM &	B.Gillespie B.Gillespie 4 Transferable to B.Gillespie 4 Transferable to	W-605 W-625 W-625 .0 units o <i>CSU/UC</i> W-625 .0 units o <i>CSU/UC</i>
7982 TTH 9 AG-12 Comp On-Line 9918 AG-20 Ag Lea Moodland-Ca 6962 THFS 03/05/20 to 03 AG-32 Intern Woodland-Ca 7884 TBA	:00AM-10:15AM V uters in Agricultur TBA TBA adership & Organiz Impus 9:00AM-2:50PM E 3/07/20 ship	Noodland-S re C.Freder Zation Transfer 3.Asmus Transfer	Staff W-402 3.0 units rable to CSU rick WNET 1.0 units rable to CSU W-TBA1 v1.0 units rable to CSU W-308	7853 TTH TTH PLSCI-30 On-Line 9385 PLSCI-31 On-Line 9532 PLSCI-34 On-Line	1 5:30PM 7:00PM Principles TBA Intro. to St TBA Introducti	A-8:15PM of Pest Ma TBA C ustainable TBA on to Plant	anagement Transfera C.Stafford-Bank Agriculture Transferable B.Asmus t Pathology Transfera	W-401 W-402 3.0 units ble to CSU <s wnet<br="">3.0 units to CSU/UC WNET 3.0 units ble to CSU</s>	Woodland 4934 MW 7886 MW 7886 MW BIOL-2 Ge Woodland 7782 TTH TTH BIOL-3 Ge <u>Woodland</u> 4119 TTH	-Campus 1:00PM-2:15PM & 9:00AM-11:50AM 1:00PM-2:15PM & 2:30PM-5:20PM eneral Zoology -Campus 8:00AM-8:50AM & 9:00AM-11:50AM eneral Botany -Campus 1:00PM-1:50PM &	B.Gillespie B.Gillespie 4 Transferable to B.Gillespie 4 Transferable to	W-605 W-625 W-625 .0 units o <i>CSU/UC</i> W-625 .0 units o <i>CSU/UC</i>
AG-12 Comp On-Line 9918 AG-20 Ag Lea Moodland-Ca 6962 THFS 03/05/20 to 03 AG-32 Intern <u>Woodland-Ca</u> 7884 TBA	:00AM-10:15AM W uters in Agricultur TBA TBA adership & Organi: 9:00AM-2:50PM E 3/07/20 ship mpus TBA B.Asmun to Canvas during t	Noodland-S re C.Freder Zation Transfer 3.Asmus Transfer	Staff W-402 3.0 units rable to CSU rick WNET 1.0 units rable to CSU W-TBA1 v1.0 units rable to CSU W-308	7853 TTH TTH PLSCI-30 On-Line 9385 PLSCI-31 On-Line 9532 PLSCI-34 On-Line	1 5:30PM 7:00PM Principles TBA Intro. to St TBA Introducti	A-8:15PM of Pest Ma TBA C ustainable TBA on to Plant	anagement Transfera C.Stafford-Bank Agriculture Transferable B.Asmus t Pathology Transfera	W-401 W-402 3.0 units ble to CSU <s wnet<br="">3.0 units to CSU/UC WNET 3.0 units ble to CSU</s>	Woodland 4934 MW 7886 MW 7886 MW BIOL-2 Ge Woodland 7782 TTH TTH BIOL-3 Ge <u>Woodland</u> 4119 TTH	-Campus 1:00PM-2:15PM & 9:00AM-11:50AM 1:00PM-2:15PM & 2:30PM-5:20PM eneral Zoology -Campus 8:00AM-8:50AM & 9:00AM-11:50AM eneral Botany -Campus 1:00PM-1:50PM &	B.Gillespie B.Gillespie 4 Transferable to B.Gillespie 4 Transferable to	W-605 W-625 W-625 .0 units o <i>CSU/UC</i> W-625 .0 units o <i>CSU/UC</i>

WOODLAND CAMPUS— SPRING 20

The WCC Catalog is your reference document for detailed degree, course or college information.

	A		0	100T F0 /				CUEN OD		• •	
BIOL-4 Hum	nan Anatomy	4. Transferable to			General Account	ing	3.0 units	CHEM-2B	Introductory C Trar		4.0 units U/UC -Unit limit
Woodland-O	Campus			Woodland				<u>Woodlanc</u>			-,
4111 MW	1:00PM-1:50PM &	J.Shah	W-606	6212 MW	1:00PM-2:15PI	א G.Hold∉	erreed W-803		5:30PM-6:45P	M& Woodlan	d_StaffW_604
MW	2:00PM-4:50PM	5.5Hall	W-626	<u>On-Line</u>				T	7:00PM-9:50P		
4120 MW	1:00PM-1:50PM &	J.Shah	W-606	9282 TBA	TBA D.	Andrews	WNET	1	7.00FWI-9.30F	VI	
MW	9:00AM-11:50AM	5.5han	W-626					CHEM 10	Concepts of Ch	omictry	3.0 units
10100	J.00AM 11.30AM			<u>Business C</u>	omputer Applica	ations		CHEM-10			
4972 F 🖌	4:00PM-4:50PM-Lec	& C.Tamse	W-605	BCA-15 Bu	isiness Compute	r Appl-Beg	3.0 units	o	Trar	isterable to CSU	U/UC -Unit limit
-	5:00PM-7:50PM-Lab	8	W-626		•		sferable to CSL	<u>On-Line</u>			
5	11:00AM-11:50AM-L	Lec &		Woodland	-Campus			9526	TBA	BA J.Bro	wn WNET
	12:00PM-2:50PM-La			7786 TTH	10:00AM-11:05	5AM & C.We	ebb W-845				
		~		TTH	11:05AM-11:50			CHEM-18	A Organic Chen	n for Hlth/Life	Sci 4.0 units
BIOL-5 Hum	nan Physiology	4.	0 units		11.05AW-11.50					Transfer	able to CSU/UC
5.010	ian injsteregy	Transferable to		C				<u>Woodlanc</u>	l-Campus		
Woodland-O	amnus						2.0 %	7988 F	9:00AM-11:5	0AM & E.Yu	W-601
4112 TTH	1:00PM-1:50PM &	J.Shah	W-606	GNB02-18	Business Law		3.0 units	- S	9:00AM-11:5	0AM	
TTH	2:00PM-4:50PM	J.5HaH	W-626		_	Transfer	able to CSU/UC	7888 TTH			W-601
		l Chah		<u>Woodland</u>	•			T	7:00PM-9:50		
4113 TTH	1:00PM-1:50PM &	J.Shah	W-606	7794 MW	10:30AM-11:4	5AM B.Cadr	anel W-815	•	7.001 11 9.90		
TTH	9:00AM-11:50AM		W-626	<u>On-Line</u>				CHEM 198	8 Organic Chen	for Hith/Life	Sci 40 unite
	a du atam Miarahial		0	9920	TBA TB	A A.Lee	NET		o organic chen		able to CSU/UC
BIOL-6 INTR	oductory Microbiol		0 units							Tansier	
	-	Transferable to	SCSU/UC	GNBUS-21	Business Comm	unications	3.0 units	Woodland	•		
Woodland-O							sferable to CSL	, 4133 MW			
4115 TTH	1:00PM-1:50PM &	R.Robinson	W-629	<u>On-Line</u>				Ŵ	7:00PM-9:50	РМ	W-601
TTH	2:00PM-4:50PM			9921	ТВА ТВ	A A.Le	e NET				
4118 MW	1:00PM-1:50PM &	R.Robinson	W-629	<i>JJZ</i> 1		// //.LC		C	OOPERATIVE 	VORK EXPERI	IENCE
MW	2:00PM-4:50PM				Mathematics		3.0 units	ATTENTIO	DN: Attendance at	a Work Experience	e Orientation is
6923 MW	5:30PM-6:20PM &	K.Passerini	W-629	GINDUS-50	mathematics		5.0 units		equired. See page		
MW	6:30PM-9:20PM			Broadcast	EducationBusine	ess			-		
				7912 TTH	1:00PM-2:15PI	M J.Ha	nson W-314				
BIOL-10L G	eneral Biology	4.	0 units	NOTE: This	course is offered v	<i>ia interactive</i>	broadcast	CWEE-44A	1st Sem Gene	ral Work Exp	v1.0 units
	Transferat	ole to CSU/UC -l	Unit limit		om the Lake Count						sferable to CSU
Woodland-0	Campus			Woodland C	ampuses. Students	must attend t	he specified	Woodland	l-Campus		
4357 FS	1:00PM-2:15PM &	B.Plourde	W-625	days/times a	at the campus in wh	ich they are re	gistered.	5319	•	BA E.Spe	ears W-859
FS	2:30PM-3:45PM								endance at a w		
6356 MW	5:30PM-6:45PM &	N.Gardner	W-625	GNBUS-72	Intro to Busines	s Info Worke	er 3.0 units		ee page 18 for d		e onentation is
MW	7:00PM-8:15PM			Deserves				<u>required</u> , s	ee puge to tot a		
				Broadcast				CWFF-44B	2nd Sem Gene	eral Work Expe	v10 units
BIOL-15 Bio	oscience	4.	0 units	7915 TTH	10:30AM-11:4				2nd Sem Gen	•	sferable to CSU
	Transferat	ole to CSU/UC -l	Unit limit		course is offered v om the Lake Count			<u>Woodlanc</u>	l-Campus	i i ai i	
Woodland-O	<u>Campus</u>				ampuses. Students			2183	-	BA E.Spe	ears W-859
4015 MWF	8:30AM-9:20AM &	C.Ross-Ibarra	W-606		at the campus in wh						
М	9:30AM-12:20PM		W-629	uays/ times t	it the campus in wi	inclution and the	gistered.		endance at a w See page 18 for c		e orientation is
4016 MWF	8:30AM-9:20AM &	C.Ross-Ibarra	W-606	<u>Managem</u>	<u>ent</u>			<u>required</u> . 2	ee page to tot c	ates/ times.	
W	9:30AM-12:20PM		W-629	MGMT-14	Entrepreneurshi	ip	3.0 units	CWEE AAC	3rd Sem Gene	ral Work Evo	v1.0 units
4106 MWF	8:30AM-9:20AM &	C.Ross-Ibarra				Tran	sferable to CSL	/	. Siu sein Gene	•	sferable to CSU
F	9:30AM-12:20PM		W-629	<u>On-Line</u>				Waadlana	Commun	IIdli	
, 7781 TTH	5:30PM-6:45PM &	RKlein	W-629	9366	ТВА ТВ	A N.Pa	lumbo WNET	Woodland	-		
πн	7:00PM-8:15PM	n.mem	W 02J					2184			ears K-TBA1
	7.001 WF0.151 W				CHEM	ISTRY			endance at a w		e orientation is
BIOL-24 Hu	man Biology	3.	0 units	CHEM-1A	General Chemist	ry I	5.0 units	<u>requirea</u> . S	ee page 18 for c	ates/times.	
		ole to CSU/UC -			Trans	ferable to CS	U/UC -Unit limi				
<u>On-Line</u>	Transferac		0111011110	Woodland				CWEE-44L) 4th Sem. Gen		
<u>9914</u>	ТВА ТВА	R.Robinson	WNET		/ 7:30AM-8:45A	M & Woodla	nd -StaffW-601			Tran	sferable to CSU
9914	IDA IDA	R.RODITSOT	VVINLI		9:00AM-11:50			<u>Woodlanc</u>	l-Campus		
BIOL-25 Hu	man Genetics	3	0 units		5:30PM-6:45P		ndari W-601	2191	TBA	BA E.Spe	ears K-TBA1
DIOL 25 Hu		Transferable to			/ 7:00PM-9:50P			NOTE: Atte	endance at a w	ork experience	e orientation is
<u>On-Line</u>			100/00	1010	/.00FWF9.30F	141		<u>required</u> . S	iee page 18 for c	ates/times.	
		DDahimaan					5.0				
9674	ТВА ТВА	R.Robinson	VVINEI	CHEM-IR	General Chemist	•	5.0 units	CWEE-45A	Occup Work E	xpVolunteer	v1.0 units
	BUSINES	S				erable to CS	U/UC -Unit limit	l		•	sferable to CSU
Accounting		-		Woodland				<u>Woodlanc</u>	l-Campus		
-	in. of Accounting-F	inancial 4	5 units	5897 TTH	7:30AM-8:45A		cus W-601	5062	-	BA E.Spe	ears W-859
ACCITIL PI		manciai 4.		TTH	9:00AM-11:50				ndance at an orie		
المتعالم ما	riansierat	ole to CSU/UC -I	onit infilt		1:00PM-2:15PI		min W-601		for orientation da		
Woodland	F 20014 - 20014 -		W/ C	MW	2:30PM-5:20PI	N					
7764 TTH -	5:30PM-7:20PM &	D.Andrews				_	_	CWEE-45B	Occupational	Work Exp-Paid	d v1.0 units
Т	7:30PM-8:45PM		W-845	CHEM-2A	Introductory Ch		5.0 units			•	sferable to CSU
	in of Accounting M		0		Trans	terable to CS	U/UC -Unit limit	t Woodland	l-Campus		
ACCI-2L Pr	in. of Accounting-N	anagerial 5.		Woodland	-Campus				•	BA E.Spe	ears W-859
		i ransferable to) U/UC	5003 TTH	7:00AM-8:50AM	& Woodland	I-Staff W-604	5005		с., г.эрс	

WOODLAND CAMPUS— SPRING 2020

			Transferable	to CSU/UC	5903	ΤТΗ	7:00AM-8:5	50AM & \	Woodland-Staf	f W-604	NOTE Attan	dance at an exientation	L.Spears	
Woodland-	•					Т	9:00AM-11	:50AM				dance at an orientation or orientation dates/time		ee above
7872 TTH	1:00PM-2		D.Andrew		5902	MW	7:30AM-9:2	20AM &	M.Nasiri	W-604	or page to te	onernation dates, time	5.	
TTH	3:00PM-4	:15PM		W-845		М	9:30AM-12	:20PM				COUNSELIN	IG	
			•	2.0	5898	MW	12:30PM-2	:20PM &	J.Brown	W-604		College Success		3.0 units
ACCT-3 Co	mputerized	Account	-	3.0 units		М	2:30PM-5:2	OPM			CO0N3-10	5	د Transferable t	
			Transfera	ble to CSU	5900	MW	12:30PM-2	:20PM &	J.Brown	W-604	Woodland-		Tansierable l	.0 C30/0C
On-Line				NET		W	2:30PM-5:2	OPM			4137 TTH	10:30AM-11:45AM	L.Mangne	V W 007
9224	TBA	TBA	J.Hanson	NET	5895	F 8:0	00AM-11:50	DAM & H	Poorjahansha	h W-604	4137 TTH	5:30PM-6:45PM	G.Casillas	•
ACCT-9 Bu	sinoss Pavr	oll Proced	duros	3.0 units		5 9:0	00AM-11:50	DAM	-		4150 1111	J.JUF MF0.4JF MI	G.Casillas	W-310
ACCI J Du	Silicssiayi			ble to CSU	Wood	lland	-Hybrid					Career Planning and	Develop 7	3.0 units
<u>Broadcast E</u>	ducation		nansiera		5904	ilailia	TBA	TBA &	J.Brown	WNET	COUNJ-25	Career rianning and	•	ble to CSU
7846 MW	2:30PM-3		J.Hanson	W-314	5501	т	1:00PM-3:5		5.510001	W-604	Woodland.	Commun	Hansiera	
					NOTE	т.:.					Woodland-			
			eractive broad						ne Lecture porti		7778 MW	1:00PM-2:15PM	R.Johal	W-839
			npus to the Col		-				person at the tim					
			t attend the spe					i person at	t the time design	ated for	EARLY CHILDHOOD EDUCATION			
days/times at	the campus	in which th	hey are register	red.		ction i	registered.	TDA Ø	J.Brown	WNET	ECE-1A Pri	n./Practices of Teachi	ng Young 🔅	3.0 units
					5905	T 11	TBA	TBA &	J.Brown				5 5	ble to CSU
						TH	1:00PM-3:5			W-604	Woodland-	Campus		
									ne Lecture porti			•	1 A 4 11 -	14/ 001
					taugh	t onlin	e. The lab is	taught in j	person at the tim	e stated.	5632 MW	1:00PM-2:15PM	J.Mullin	W-801
					Labs n	nust b	e attended in	person at	t the time design	ated for				
					the se	ction r	reaistered.		5					

ECE-1B Introduction to Curriculum3.0 unitsTransferable to CSU	EMERGENCY MEDICAL TECHNICIAN ENGL-1B Critical Think/Writing About Lit 3.0 units EMT-61 Emergency Medical Technician 9.5 units Transferable to CSU/UC
Woodland-Campus5733 TTH5:30PM-6:45PMC.Murphy W-803	Woodland-Campus Woodland-Campus 4020 TTH 8:30AM-12:50PM & L.Thomson W-401 4322 MW 10:30AM-11:45AM C.Valdes W-843 5731 TTH 1:00PM-2:15PM C.Strode W-841
ECE-1C Pos Social Develop Young Child 3.0 units Transferable to CSU	TTH12:50PM-1:35PM7879MW 4:00PM-5:15PMWoodland-StaffW-843NOTE: To purchase books, contact the instructor via email6310TTH5:30PM-6:45PMWoodland-StaffW-842
<u>On-Line</u> 9926 TBA TBA L.Daly NET	to receive the link. DO NOT purchase your books through any other source! There will be a mandatory Saturday class for extrication during the semester. Date is TBA. There will be a mandatory extraction for extraction for extraction of the semester.
ECE-2B Admin of Children's Centers 3.0 units Transferable to CSU	mandatory orientation for spring students on Tuesday, December 17, 2019 in room 401 at 4:00pm. ENGL-1C Critical Thinking/Adv Comp 3.0 units Transferable to CSU/UC
Woodland-Campus	EMT-252 EMT Refresher 1.0 units <u>Woodland-Campus</u>
ECE-3 Child Growth and Development 3.0 units	Woodland-Campus 7783 FS 9:00AM-4:50PM & WoodlandStaff 4935 MW 1:00PM-2:15PM C.Valdes W-805 SU 0:00AM 4:50PM ModelandStaff W-401 6311 TTH 1:00PM-2:15PM M.Harding W-803
<i>Transferable to CSU/UC</i> <u>Woodland-Campus</u> 2345 TTH 1:00PM-2:15PM J.Mullin W-801	02/28/20 to 03/01/20 <u>On-Line</u> 9915 TBA TBA K.Rogers WNET ENGLISH
ECE-10 Health, Safety, and Nutrition 3.0 units	ENGL-1A College Composition/Reading 4.0 units ENGL-31 Creative Writing 3.0 units Transferable to CSU/UC Transferable to CSU/UC
	Woodland-Campus
	7804 MW 10:00AM-11:50AM C.Strode W-841
ECE-11 Observation and Assessment 3.0 units Transferable to CSU	
Woodland-Campus4960 TTH7:00PM-8:15PMC.Murphy W-804	7812 TTH 1:00PM-2:50PM N.Bruening W-840 6360 MW 1:00PM-2:15PM N.Bruening W-840 7817 TTH 5:00PM-6:50PM J.Trimble W-841
ECE-17 Intro to Children w/ Special Needs 3.0 units	7808 MW 6:00PM-7:50PM C.Porter W-840 ENGL-46A Intro. to English Literature, I 3.0 units Transferable to CSU/UC
On-Line Transferable to CSU	7811 S 8:00AM-12:30PM D.Pritchard W-302 On-Line On-Line <t< td=""></t<>
	NOTE: The sections above are stand-alone sections of Engl 1A. They do not have a 1X support class to take concurrently ENGL-51 Preport Composition/Reading 4.0 units
ECE-25 Group Exp. in Outdoor Environ 3.0 units Transferable to CSU	On-LineWoodland-Campus9833TBATBAK.FernsWNET2881MW10:00AM-11:50AME.RojasW-848
<u>On-Line</u> 9007 TBA TBA E.Robinson NET	9834 TBA TBA K.Rogers WNET ENGLISH FOR SPEAKERS OF OTHER LANGUAGES
ECE-27 Teaching in A Diverse Society 3.0 units Transferable to CSU	ENGL-1A/1X - LINKED COURSES: 1A - College Composition/Reading - 4.0 units 1X - Support for English 1A - 10 units
Woodland-Campus4124 MW10:30AM-11:45AMJ.MullinW-801	TX - Support for English TA - 1.0 units4878 TTH9:00AM-11:50AMJ.AggreyW-849ENGL-1A Description:5399 TTH6:00PM-8:50PMK.LenavelW-848
ECE-31 Child, Family, Community 3.0 units Transferable to CSU/UC	Development of analytical reading and the writing of college -level essays, including critical analysis, rhetorical forms, and collegiate research. Prerequisite: Satisfactory completion of ENGL 51 or by placement. ENGL 51 or by placement.
Woodland-Campus6295 MW5:30PM-6:45PME.LewisW-801	ENGL-1X Description:This course provides additional support and hands-on practice in critical reading and writing4880 MW9:30AM-12:20PMJ.AggreyW-8494883 TTH6:00PM-8:50PMR.MacKechnieW-849
ECE-37 Adult Supervision 2.0 units Transferable to CSU	instruction for ENGL 1A students. The course focuses on college reading, writing, and academic success strategies, including critical thinking, composition, and grammar conventions.
Woodland-Campus7970 S9:00AM-2:50PME.LewisW-305	NOTE: ENGL 1X provides students with a pathway to
02/22/20 to 03/28/20	are linked courses and <u>must</u> be taken together: <u>Woodland-Campus</u> <u>100Dland-Campus</u>
ECE-45 Practicum in Early Childhood Educ. 3.0 units Transferable to CSU	Woodland-Campus 4887 TTH 1:00PM-2:15PM A.Marquez W-845 1A 7809 TTH 8:00AM-9:50AM D.Crawford W-803 ESOL-260 Accel Acad Nonnative Speakers II 6.0 units
Woodland-Campus6297 T5:30PM-6:20PM & J.Mullin W-801	TTH 10:15AM-10:50AM Woodland-Campus 5401 TTH 9:00AM-11:50AM A.Marguez W-848
NOTE: Lab hours are to be determined by instructor and employer of internship.	1X 7824 MW 11:00AM-11:15AM & N.Bruening W-840 MW 11:15AM-11:50AM ESOL-261 Content Suppt for ESOL 260/560 2.0 units
ECOLOGY ECOL-10 Environment-Concepts/Issues 3.0 units	Woodland-Campus 1A7805 MW 1:00PM-2:50PM A.Metz W-842 4889 TTH 8:00AM-8:50AM A.Marquez W-848 1X7819 MW 3:00PM-3:15PM & A.Metz W-842 W-842 W-842 W-842
Transferable to CSU/UC <u>Woodland-Campus</u>	MW 3:15PM-3:50PMESOL-271 Content Suppt for ESOL 70/570 2.0 units1A7815 TTH 1:00PM-2:50PMA.MetzW-842
7779 TTH 10:30AM-11:45AM K.Engstrom W-606 On-Line	1X 7820 TTH 3:00PM-3:15PM & A.Metz W-842 TTH 3:15PM-3:50PM 4891 TTH 8:00AM-8:50AM J.Aggrey W-849
9832 TBA TBA A.Masuda WNET ECONOMICS	1A7807 MW 3:00PM-4:50PM C.Porter W-840 - "NON-CREDIT" -
ECONOMICS ECON-1A Elementary Economics-Macro 3.0 units Transferable to CSU/UC	1X7821 MW 5:00PM-5:15PM & C.Porter W-842 MW 5:15PM-5:50PM ESOL-510 Integ. Engl Language Skills 1 0.0 units Woodland
Woodland-Campus6241TTH2:30PM-3:45PMF.RodgersW-803	1A7816 TTH 4:00PM-5:50PM M.Harding W-840 6319 S 8:00AM-12:50PM D.Glenn W-843 1X7822 TTH 6:00PM-6:15PM & M.Harding W-840 FSQL-520 Integ. English Language Skills 2:0.0 units
<u>On-Line</u> 9329 TBA TBA J.Hanson NET	1A7818 TTH 9:00AM-10:50AM C.Strode W-841 6320 S 9:00AM 12:50BM B MacKachnia W 841
ECON-1B Elementary Economics-Micro 3.0 units Transferable to CSU/UC	1X 7825 TTH 11:00AM-11:15AM & C.Strode W-841 TTH 11:15AM-11:50AM 6320 S 8:00AM-12:50PM R.MacKechnie W-841 TTH 11:15AM-11:50AM Esparto Regional Library 7877 TE 0:00AM 11:15AM U catherman W/ VOLO
Woodland-Campus 7780 MW 10:30AM-11:45AM G.Holderreed W-606	7877 TF 9:00AM-11:15AM J.Leatherman W-YOLO NOTE: This course will be held at the Esparto Regional Library, 17065 Yolo Ave, Esparto, CA 95627.
On-Line9242TBATBAG.HolderreedWNET	17005 1010 Ave, Esparto, CA 93027.

The WCC Catalog is your reference document for detailed degree, course or college information.

ESOL-530 I	Integ English Langua	age Skills 3 C).0 units		HISTOR	Y		MATH-9	Calculus for Bus,		
Woodland	9.00 A M 1 2.50 DM	P.Dilley	14/ 017	HIST-4A We	estern Civilization		.0 units	Woodland		sferable to CS	J/UC -Unit limit
6321 S	8:00AM-12:50PM Integ English Langua	2		Woodland-	<u>Campus</u>	ble to CSU/UC -		4331 MW	8:00AM-9:25		ark W-806
<u>Woodland</u>		-									
6322 S	8:00AM-12:50PM	J.Leathermai	n W-840	HIST-17A U	nited States Histor	y 3 Transferable to			College Algebra		5.0 units able to CSU/UC
ESOL-550 / Woodland	Accel Acad Nonnativ	ve Spkrs I C).0 units	Woodland-O 5068 MWF	-	G.Gassman	W-302	Woodland 4332 MW		5AM L.Fel	ver W-318
4881 MW	9:30AM-12:20PM		W-849	5069 TTH	1:00PM-2:15PM	G.Gassman	W-302	6333 TTH			
4884 TTH	6:00PM-8:50PM			5070 TTH 7795 TTH	2:30PM-3:45PM 5:30PM-6:45PM	C.Jardine <i>L.Heller</i>	W-302 W-302	MATH-21	Plane Trigonom	•	3.0 units
ESOL-551 (Woodland	Grammar for ESOL 2	50/550 C).0 units	7796 MW	7:00PM-8:15PM	C.Jardine	W-302	Woodland	l-Campus	Tran	sferable to CSU
4886 MW	8:00AM-9:15AM	J.Aggrey	W-848	HIST-17B U	nited States History	y II 3 Transferable to		4230 MW 6353 TTH			
ESOL-552 I <u>Woodland</u>	English Language La	ab II C).0 units	<u>Woodland-(</u> 5071 TTH	<u>Campus</u> 9:00AM-10:15AM	G.Gassman	W-302	MATH-52	Intermediate A	lgebra	4.0 units
4888 TTH	1:00PM-2:15PM	A.Marquez	z W-845	5047 MWF			W-302	Woodland		50AM Woodla	nd-StaffW-807
ESOL-560 Woodland	Accel Acad Nonnativ	ve Spkrs II C).0 units	5073 S 02/22/20 to	1:00PM-4:35PM 05/16/20	B.Hamkar	W-302	6340 TTH 6339 TTH	10:00AM-11:5	50AM E.Ch	ong W-805
5402 TTH	9:00AM-11:50AM	A.Marquez	z W-848	HIST-29 Wo	omen in American H	Historv 3	.0 units	6338 MW			oung W-318
	Content Suppt-ESOL	_ 260/560 0).0 units	Woodland-		Transferable to		MATTEIU	Elementary Al	gebra	4.0 units
<u>Woodland</u> 4890 TTH	8:00AM-8:50AM	A.Marquez	z W-848	4803 MW	2:30PM-3:45PM	D.Stone	W-302	<u>Woodland</u> 6335 MW	<u>l-Campus</u> 10:00AM-11:50	0AM Woodlan	d-Staff W-623
ESOL-570	Accel Acad Nonnativ	ve Spkrs III – C).0 units		HUMANIT			7334 TTH	1:00PM-2:50PI	M S.Bas	si W-807
<u>Woodland</u> 4879 TTH	9:00AM-11:50AM	-	W-849	HUMAN-10	Intro to Western H	lumanities 3 Transferable to	5 .0 units o CSU/UC	MATH-11 [°] Woodland	Prealgebra -Campus		4.0 units
6400 TTH	6:00PM-8:50PM	K.Lengyel		<u>On-Line</u> 9922	ТВА ТВА	H.Anderso		6341 MW		PM T.Ga	nder W-807
	Content Suppt for E	SOL 70/570 0).0 units		Art, Lit, & Music in	Humanities 3	R O units		M	USIC	
<u>Woodland</u> 4892 TTH	8:00AM-8:50AM	J.Aggrey	W-849		Art, Ert, & Music III	Transferable to	o CSU/UC			tion Transfer	3.0 units able to CSU/UC
	ETHNIC STU			<u>On-Line</u> 9923	TBA TBA	H.Anderso	n NET	Woodland 6544 TTH		5AM T.Bai	bieri W-605
ETHN-1 Int	roduction to Chican	o Studies 3 Transferable t	3.0 units to CSU/UC	.	HUMAN SER	VICES		MUSIC-15	Popular Music	in the US	3.0 units
<u>Woodland-</u> 6354 TTH	<u>Campus</u> 10:30AM-11:45AM	M.Moreno	W-839		Addiction Develop/	Progression 3/ Transferab		<u>Woodland</u>	- <u>Campus</u>	Transfer	able to CSU/UC
ETHN-6 His	story of Race/Ethn ir	n <mark>America</mark> 3 <i>Transferable</i> t			2:30PM-3:45PM	D.Bahneman	n W-803	4860 MW		РМ Т.Ва	rbieri W-606
w/								MUSIC-16	World Music		3.0 units
Woodland-	•	M Moreno	W_830	HUSEV-23 L	_egal/Ethical Aspec					Transfer	able to CSU/UC
<u>woodland-</u> 4090 MW 4342 W	10:30AM-11:45AM 6:00PM-8:50PM	M.Moreno T.Shima	W-839 W-839	Woodland-(Campus	Transferab	ole to CSU	<u>Woodland</u> 7850 MW			able to CSU/UC bieri W-606
4090 MW 4342 W	10:30AM-11:45AM <i>6:00PM-8:50PM</i> Mexican-American Hi	<i>T.Shima</i> istory 3	<i>W-839</i> 3.0 units	<u>Woodland-(</u> 6326 MW	Campus 5:30PM-6:45PM	Transferab D.Bahnemai	ole to CSU nW-803	moouland	4:00PM-5:15F		
4090 MW 4342 W ETHN-15 M <u>Woodland-</u>	10:30AM-11:45AM 6:00PM-8:50PM Mexican-American Hi Campus	T.Shima istory 3 Transferable t	W-839 3.0 units to CSU/UC	<u>Woodland-(</u> 6326 MW	Campus	Transferab D.Bahnemai oup Couns 3	ole to CSU nW-803 5.0 units	7850 MW	4:00PM-5:15F	PM T.Bai RITION trition	bieri W-606 3.0 units
4090 MW <i>4342 W</i> ETHN-15 M	10:30AM-11:45AM <i>6:00PM-8:50PM</i> Mexican-American Hi	<i>T.Shima</i> istory 3	W-839 3.0 units to CSU/UC 5 W-839	Woodland-C 6326 MW HUSEV-28 S Woodland-C	Campus 5:30PM-6:45PM Skills & Techn of Gro Campus	Transferab D.Bahnemai oup Couns 3 Transferab	ole to CSU n W-803 3.0 units ole to CSU	7850 MW NUTR-10 Woodland	4:00PM-5:15F NUTI Principles of Nu I-Campus	PM T.Bai RITION trition <i>Transfer</i>	bieri W-606 3.0 units able to CSU/UC
4090 MW 4342 W ETHN-15 M <u>Woodland-</u> 4217 TTH 8162 MW	10:30AM-11:45AM 6:00PM-8:50PM Mexican-American Hi Campus 9:00AM-10:15AM 2:30PM-3:45PM	T.Shima istory 3 Transferable t M.Moreno M.Moreno	<i>W-839</i> 3.0 units to <i>CSU/UC</i> 9 W-839 9 W-839	Woodland-C 6326 MW HUSEV-28 S <u>Woodland-C</u> 7798 MW	Campus 5:30PM-6:45PM 5kills & Techn of Gro Campus 4:00PM-5:15PM	Transferab D.Bahnemai oup Couns 3 Transferab D.Bahneman	ole to CSU n W-803 6.0 units ole to CSU n W-803	7850 MW NUTR-10 Woodlanc 6361 MW 6362 TTH	4:00PM-5:15F NUTI Principles of Nu I <u>-Campus</u> 9:00AM-10:15 1:00PM-2:15F	PM T.Bai RITION trition <i>Transfer</i> 5AM K.Vao PM K.Vao	bieri W-606 3.0 units <i>able to CSU/UC</i> divelu W-801 divelu W-839
4090 MW 4342 W ETHN-15 M Woodland- 4217 TTH 8162 MW ETHN-30 S Woodland-	10:30AM-11:45AM 6:00PM-8:50PM Mexican-American Hi <u>Campus</u> 9:00AM-10:15AM 2:30PM-3:45PM urvey of Chicana/O	T.Shima istory 3 Transferable t M.Moreno M.Moreno Art 3 Transferable t	<i>W-839</i> 3.0 units to <i>CSU/UC</i> 9 W-839 9 W-839 3.0 units to <i>CSU/UC</i>	Woodland-(6326 MW HUSEV-28 S Woodland-(7798 MW HUSEV-30 A	Campus 5:30PM-6:45PM Skills & Techn of Gro Campus 4:00PM-5:15PM Adult Children of Al	Transferab D.Bahnemai oup Couns 3 Transferab D.Bahneman	ole to CSU n W-803 6.0 units ole to CSU n W-803 .0 units	7850 MW NUTR-10 Woodland 6361 MW 6362 TTH 5363 MW	4:00PM-5:15F NUT Principles of Nu <u>I-Campus</u> 9:00AM-10:15 1:00PM-2:15F 7 5:30PM-6:45	PM T.Bai RITION trition Transfer 5AM K.Vai PM K.Vai PM K.Vai	bieri W-606 3.0 units able to CSU/UC divelu W-801
4090 MW 4342 W ETHN-15 M Woodland- 4217 TTH 8162 MW ETHN-30 S	10:30AM-11:45AM 6:00PM-8:50PM Mexican-American Hi 2:00AM-10:15AM 2:30PM-3:45PM urvey of Chicana/O Campus 4:00PM-5:15PM	T.Shima istory 3 Transferable t M.Moreno M.Moreno Art 3 Transferable t M.Moreno	<i>W-839</i> 3.0 units to <i>CSU/UC</i> 9 W-839 9 W-839 3.0 units to <i>CSU/UC</i>	Woodland-(6326 MW HUSEV-28 S Woodland-(7798 MW HUSEV-30 A Woodland-(7799 F	Campus 5:30PM-6:45PM 5kills & Techn of Gro Campus 4:00PM-5:15PM Adult Children of Al Campus 9:00AM-11:50AM	Transferab D.Bahnemai oup Couns 3 Transferab D.Bahneman Icoholics 1	ole to CSU nW-803 6.0 units ole to CSU n W-803 .0 units ole to CSU	7850 MW NUTR-10 Woodland 6361 MW 6362 TTH 5363 MW	4:00PM-5:15F NUT Principles of Nu <u>I-Campus</u> 9:00AM-10:15 1:00PM-2:15F 7 5:30PM-6:45	PM T.Bai RITION trition 5AM K.Vai PM K.Vai PM K.Vai PM K.Ko OSOPHY hilosophy	bieri W-606 3.0 units <i>able to CSU/UC</i> divelu W-801 divelu W-839 <i>walskeW-805</i> 3.0 units
4090 MW 4342 W ETHN-15 M <u>Woodland-</u> 4217 TTH 8162 MW ETHN-30 S <u>Woodland-</u> 7789 MW	10:30AM-11:45AM 6:00PM-8:50PM Mexican-American Hi 2:00AM-10:15AM 2:30PM-3:45PM urvey of Chicana/O Campus 4:00PM-5:15PM GEOGRAP hysical Geography	T.Shima istory 3 Transferable t M.Moreno M.Moreno Art 3 Transferable t M.Moreno HY	<i>W-839</i> 3.0 units to <i>CSU/UC</i> 9 W-839 9 W-839 3.0 units to <i>CSU/UC</i> 9 W-839 3.0 units	Woodland-(6326 MW HUSEV-28 S Woodland-(7798 7798 MW HUSEV-30 A Woodland-(7799 7799 F 02/21/20 to 1	Campus 5:30PM-6:45PM 5kills & Techn of Gro Campus 4:00PM-5:15PM Adult Children of Al Campus 9:00AM-11:50AM 03/27/20	Transferab D.Bahnemai oup Couns 3 Transferab D.Bahneman Icoholics 1 Transferab D.Bahneman	ole to CSU nW-803 6.0 units ole to CSU n W-803 .0 units ole to CSU	7850 MW NUTR-10 Woodland 6361 MW 6362 TTH 5363 MW	4:00PM-5:15F NUT Principles of Nu I-Campus 9:00AM-10:15 1:00PM-2:15F 5:30PM-6:45 Composition to Phill PHILC	PM T.Bai RITION trition 5AM K.Vai PM K.Vai PM K.Vai PM K.Ko OSOPHY hilosophy	bieri W-606 3.0 units able to CSU/UC divelu W-801 divelu W-839 walskeW-805
4090 MW 4342 W ETHN-15 M <u>Woodland-</u> 4217 TTH 8162 MW ETHN-30 S <u>Woodland-</u> 7789 MW	10:30AM-11:45AM 6:00PM-8:50PM Mexican-American Hi Campus 9:00AM-10:15AM 2:30PM-3:45PM urvey of Chicana/O Campus 4:00PM-5:15PM GEOGRAP hysical Geography Campus	T.Shima istory 3 Transferable t M.Moreno M.Moreno Art 3 Transferable t M.Moreno HY 3 Transferable t	<i>W-839</i> 3.0 units to CSU/UC 9 W-839 9 W-839 3.0 units to CSU/UC 9 W-839 3.0 units to CSU/UC	Woodland-(6326 MW HUSEV-28 S Woodland-(7798 7798 MW HUSEV-30 A Woodland-(7799 7799 F 02/21/20 to S	Campus 5:30PM-6:45PM 5kills & Techn of Gro Campus 4:00PM-5:15PM Adult Children of Al Campus 9:00AM-11:50AM	Transferab D.Bahnemai oup Couns 3 Transferab D.Bahneman Icoholics 1 Transferab D.Bahneman	ole to CSU nW-803 6.0 units ole to CSU n W-803 .0 units ole to CSU	7850 MW NUTR-10 Woodlanc 6361 MW 6362 TTH 5363 MW PHIL-1 Int Woodlanc	4:00PM-5:15F NUT Principles of Nu I-Campus 9:00AM-10:15 1:00PM-2:15F 5:30PM-6:45 Composition to Phill PHILC	PM T.Bai RITION trition Transfer 5AM K.Vai PM K.Vai PM K.Ko OSOPHY hilosophy Transfer	bieri W-606 3.0 units <i>able to CSU/UC</i> divelu W-801 divelu W-839 <i>walskeW-805</i> 3.0 units <i>able to CSU/UC</i>
4090 MW 4342 W ETHN-15 M 4217 TTH 8162 MW ETHN-30 S Woodland- 7789 MW	10:30AM-11:45AM 6:00PM-8:50PM Mexican-American Hi 2:00AM-10:15AM 2:30PM-3:45PM urvey of Chicana/O 4:00PM-5:15PM GEOGRAPI hysical Geography Campus 10:30AM-11:45AM	T.Shima istory 3 Transferable t M.Moreno M.Moreno Art 3 Transferable t M.Moreno HY 3 Transferable t J.McCabe	<i>W-839</i> 3.0 units to CSU/UC 9 W-839 9 W-839 3.0 units to CSU/UC 9 W-839 3.0 units to CSU/UC	Woodland-(6326 MW HUSEV-28 S Woodland-(7798 MW HUSEV-30 A Woodland-(7799 F 02/21/20 to LEARN-502 Woodland	Campus 5:30PM-6:45PM 5kills & Techn of Gro Campus 4:00PM-5:15PM Adult Children of Al Campus 9:00AM-11:50AM 03/27/20 LEARNING S Academic Assist &	Transferab D.Bahneman oup Couns 3 Transferab D.Bahneman Icoholics 1 Transferab D.Bahneman	ole to CSU n W-803 5.0 units ole to CSU n W-803 .0 units ole to CSU n W-805	7850 MW NUTR-10 Woodlanc 6361 MW 6362 TTH 5363 MW PHIL-1 Int Woodlanc	4:00PM-5:15F NUT Principles of Nu -Campus 9:00AM-10:15 1:00PM-2:15F 5:30PM-6:45 PHILC croduction to Ph -Campus 2:30PM-3:45F	PM T.Bai RITION trition 5AM K.Vai PM K.Vai PM K.Ko OSOPHY hilosophy Transfer PM A.Fix	bieri W-606 3.0 units able to CSU/UC divelu W-801 divelu W-839 walskeW-805 3.0 units able to CSU/UC W-804 3.0 units
4090 MW 4342 W ETHN-15 M Woodland- 4217 TTH 8162 MW ETHN-30 S Woodland- 7789 MW GEOG-1 Ph Woodland-	10:30AM-11:45AM 6:00PM-8:50PM Mexican-American Hi 2:00AM-10:15AM 2:30PM-3:45PM urvey of Chicana/O Campus 4:00PM-5:15PM GEOGRAPI hysical Geography 10:30AM-11:45AM GEOLOG rth Science	T.Shima istory 3 Transferable t M.Moreno M.Moreno Art 3 Transferable t M.Moreno HY 3 Transferable t J.McCabe Y	<i>W-839</i> 3.0 units to <i>CSU/UC</i> 9 W-839 9 W-839 3.0 units to <i>CSU/UC</i> 9 W-839 3.0 units to <i>CSU/UC</i> W-605 3.0 units	Woodland-(6326 MW HUSEV-28 S Woodland-(7798 MW HUSEV-30 A Woodland-(7799 F 02/21/20 to LEARN-502 Woodland 4936 NOTE: 5 hrs b	Campus 5:30PM-6:45PM 5kills & Techn of Gro 4:00PM-5:15PM Adult Children of Al Campus 9:00AM-11:50AM 03/27/20	Transferab D.Bahnemai oup Couns 3 Transferab D.Bahneman Icoholics 1 Transferab D.Bahneman SKILLS Tutoring 0 D.Pierro	ble to CSU n W-803 c.0 units ble to CSU n W-803 c.0 units ble to CSU n W-805 n W-817	NUTR-10 Woodlanc 6361 MW 6362 TTH 5363 MW PHIL-1 Int Woodlanc 6082 TTH PHIL-2 Et Woodlanc	4:00PM-5:15F NUT Principles of Nu I-Campus 9:00AM-10:15 1:00PM-2:15F 5:30PM-6:45 PHILC croduction to Ph I-Campus 2:30PM-3:45F hics	PM T.Bai RITION trition 5AM K.Vai PM K.Vai PM K.Ko OSOPHY hilosophy Transfer PM A.Fix Transfer	bieri W-606 3.0 units able to CSU/UC divelu W-801 divelu W-839 walskeW-805 3.0 units able to CSU/UC 3.0 units able to CSU/UC
4090 MW 4342 W ETHN-15 M Woodland- 4217 TTH 8162 MW ETHN-30 S Woodland- 7789 MW GEOG-1 Ph Woodland- 4978 MW	10:30AM-11:45AM 6:00PM-8:50PM Mexican-American Hi 2:00AM-10:15AM 2:30PM-3:45PM urvey of Chicana/O Campus 4:00PM-5:15PM GEOGRAP hysical Geography Campus 10:30AM-11:45AM GEOLOG rth Science	T.Shima istory 3 Transferable t M.Moreno M.Moreno Art 3 Transferable t M.Moreno HY 3 Transferable t J.McCabe Y	<i>W-839</i> 3.0 units to <i>CSU/UC</i> 9 W-839 9 W-839 3.0 units to <i>CSU/UC</i> 9 W-839 3.0 units to <i>CSU/UC</i> W-605 3.0 units	Woodland-(6326 MW HUSEV-28 S Woodland-(7798 MW HUSEV-30 A Woodland-(7799 F 02/21/20 to LEARN-502 Woodland 4936 NOTE: 5 hrs b	Campus 5:30PM-6:45PM 5kills & Techn of Gro Campus 4:00PM-5:15PM Adult Children of Al Campus 9:00AM-11:50AM 03/27/20 LEARNING S Academic Assist & TBA TBA & ecture and 54 hrs lab	Transferab D.Bahneman oup Couns 3 Transferab D.Bahneman Icoholics 1 Transferab D.Bahneman SKILLS Tutoring 0 D.Pierro to be arranged	ble to CSU n W-803 c.0 units ble to CSU n W-803 c.0 units ble to CSU n W-805 n W-817	7850 MW NUTR-10 <u>Woodlanc</u> 6361 MW 6362 TTH 5363 MW PHIL-1 Int <u>Woodlanc</u> 6082 TTH PHIL-2 Et	4:00PM-5:15F NUT Principles of Nu -Campus 9:00AM-10:15 1:00PM-2:15F 5:30PM-6:45 PHILC croduction to Ph -Campus 2:30PM-3:45F hics 4:00PM-5:15F	PM T.Bai RITION trition 5AM K.Vai PM K.Vai PM K.Ko DSOPHY hilosophy Transfer PM A.Fix Transfer	bieri W-606 3.0 units able to CSU/UC divelu W-801 divelu W-839 walskeW-805 3.0 units able to CSU/UC 3.0 units able to CSU/UC
4090 MW 4342 W ETHN-15 M Woodland- 4217 TTH 8162 MW ETHN-30 S Woodland- 7789 MW GEOG-1 Ph Woodland- 4978 MW	10:30AM-11:45AM 6:00PM-8:50PM Mexican-American Hi 2:00AM-10:15AM 2:30PM-3:45PM urvey of Chicana/O Campus 4:00PM-5:15PM GEOGRAP hysical Geography Campus 10:30AM-11:45AM GEOLOG rth Science	T.Shima istory 3 Transferable t M.Moreno M.Moreno Art 3 Transferable t M.Moreno HY 3 Transferable t J.McCabe Y 3 Transferable t	<i>W-839</i> 3.0 units to <i>CSU/UC</i> 9 W-839 9 W-839 3.0 units to <i>CSU/UC</i> 9 W-839 3.0 units to <i>CSU/UC</i> W-605 3.0 units to <i>CSU/UC</i>	Woodland-(6326 MW HUSEV-28 S Woodland-(7798 MW HUSEV-30 A Woodland-(7799 F 02/21/20 to LEARN-502 Woodland 4936 NOTE: 5 hrs la instructor.	Campus 5:30PM-6:45PM 5kills & Techn of Gro 4:00PM-5:15PM Adult Children of Al 2ampus 9:00AM-11:50AM 03/27/20 LEARNING S Academic Assist & TBA TBA & Campus Academic Assist & TBA TBA & MATHEMA	Transferab D.Bahneman oup Couns 3 Transferab D.Bahneman Icoholics 1 Transferab D.Bahneman SKILLS D.Bahneman SKILLS D.Pierro to be arranged TICS I-Early Trans	ble to CSU n W-803 6.0 units ble to CSU n W-803 .0 units .0 units .0 units .0 units .0 units .0 units .0 w-805 .0 units	7850 MW NUTR-10 Woodlanc 6361 MW 6362 TTH 5363 MW PHIL-1 Int Woodlanc 6082 TTH PHIL-2 Et Woodlanc 5364 TTH	4:00PM-5:15F NUT Principles of Nu I-Campus 9:00AM-10:15 1:00PM-2:15F 5:30PM-6:45 PHILC troduction to Ph I-Campus 2:30PM-3:45F hics I-Campus 4:00PM-5:15F PHY General Physics	PM T.Bai RITION trition Transfer 5AM K.Vac PM K.Ko DSOPHY hilosophy Transfer PM A.Fix Transfer PM A.Fix YSICS s	bieri W-606 3.0 units able to CSU/UC divelu W-801 divelu W-839 walskeW-805 3.0 units able to CSU/UC W-804 3.0 units able to CSU/UC W-804 3.0 units
4090 MW 4342 W ETHN-15 M 4217 TTH 8162 MW ETHN-30 S Woodland- 7789 MW GEOG-1 PH Woodland- 4978 MW GEOL-8 Ea Woodland- 4525 TTH GEOL-8L Ea	10:30AM-11:45AM 6:00PM-8:50PM Mexican-American Hi 2:30PM-3:45PM urvey of Chicana/O 4:00PM-5:15PM GEOGRAPI 4:00PM-5:15PM GEOGRAPI 10:30AM-11:45AM GEOLOG rth Science 10:30AM-11:45AM	T.Shima istory 3 Transferable t M.Moreno M.Moreno Art 3 Transferable t M.Moreno HY 3 Transferable t J.McCabe Y 3 Transferable t J.McCabe	<i>W-839</i> 3.0 units to <i>CSU/UC</i> 9 W-839 9 W-839 3.0 units to <i>CSU/UC</i> 9 W-839 3.0 units to <i>CSU/UC</i> W-605 3.0 units to <i>CSU/UC</i> W-605	Woodland-(6326 MW HUSEV-28 S Woodland-(7798 MW HUSEV-30 A Woodland-(7799 F 02/21/20 to LEARN-502 Woodland 4936 NOTE: 5 hrs la instructor.	Campus 5:30PM-6:45PM 5kills & Techn of Gro 4:00PM-5:15PM Adult Children of Al Campus 9:00AM-11:50AM 03/27/20 LEARNING S Academic Assist & TBA TBA & Campus TBA TBA & Campus A Calc Transferat	Transferab D.Bahneman oup Couns 3 Transferab D.Bahneman Icoholics 1 Transferab D.Bahneman SKILLS Tutoring 0 D.Pierro to be arranged TICS I-Early Trans ble to CSU/UC -	ole to CSU nW-803 c.0 units ole to CSU nW-803 c.0 units ole to CSU nW-805 nW-805 c.0 units W-817 with 5.0 units -Unit limit	7850 MW NUTR-10 Woodlanc 6361 MW 6362 TTH 5363 MW PHIL-1 Int Woodlanc 6082 TTH PHIL-2 Et Woodlanc 5364 TTH PHYS-2A	4:00PM-5:15F NUT Principles of Nu -Campus 9:00AM-10:19 1:00PM-2:15F 5:30PM-6:45 PHILC troduction to Ph -Campus 4:00PM-5:15F PHY General Physics Tran I-Campus	PM T.Bai RITION trition Transfer 5AM K.Vai PM K.Ko DSOPHY nilosophy Transfer PM A.Fix Transfer PM A.Fix S Sferable to CSU	bieri W-606 3.0 units able to CSU/UC divelu W-801 divelu W-839 walskeW-805 3.0 units able to CSU/UC W-804 3.0 units able to CSU/UC W-804 3.0 units J/UC -Unit limit
4090 MW 4342 W ETHN-15 M <u>Woodland-</u> 4217 TTH 8162 MW ETHN-30 S Woodland- 7789 MW GEOG-1 Ph <u>Woodland-</u> 4978 MW GEOL-8 Ea <u>Woodland-</u> 4525 TTH	10:30AM-11:45AM 6:00PM-8:50PM Mexican-American Hi 2:30PM-3:45PM urvey of Chicana/O 4:00PM-5:15PM GEOGRAPI 4:00PM-5:15PM GEOGRAPI 10:30AM-11:45AM GEOLOG rth Science 10:30AM-11:45AM	T.Shima istory 3 Transferable t M.Moreno M.Moreno Art 3 Transferable t J.McCabe Y 3 Transferable t J.McCabe	<i>W-839</i> 3.0 units to <i>CSU/UC</i> 9 W-839 3.0 units to <i>CSU/UC</i> 9 W-839 3.0 units to <i>CSU/UC</i> W-605 3.0 units to <i>CSU/UC</i> W-605 1.0 units to <i>CSU/UC</i>	Woodland-(6326 MW HUSEV-28 S Woodland-(7798 MW HUSEV-30 A Woodland-(7799 F 02/21/20 to LEARN-502 Woodland 4936 NOTE: 5 hrs la instructor. MATH-1A S Woodland-(6345 TTH	Campus 5:30PM-6:45PM 5kills & Techn of Gro Campus 4:00PM-5:15PM Adult Children of Al Campus 9:00AM-11:50AM 03/27/20 LEARNING S Academic Assist & TBA TBA & Campus 9:00AM-11:50AM 03/27/20 LEARNING S Academic Assist & MATHEMA Campus	Transferab D.Bahneman oup Couns 3 Transferab D.Bahneman Icoholics 1 Transferab D.Bahneman D.Bahneman SKILLS Tutoring 0 D.Pierro to be arranged TICS I-Early Trans ble to CSU/UC - S.Lanier	ble to CSU n W-803 5.0 units ble to CSU 1 W-803 .0 units ble to CSU 1 W-805 2.0 units W-817 with 5.0 units Unit limit W-851	NUTR-10 Woodlanc 6361 MW 6362 TTH 5363 MW PHIL-1 Int Woodlanc 6082 TTH PHIL-2 Ett Woodlanc 5364 TTH PHYS-2A Woodlanc 5365 MW	4:00PM-5:15F NUT Principles of Nu -Campus 9:00AM-10:15 1:00PM-2:15F 5:30PM-6:45 PHILC troduction to Ph -Campus 2:30PM-3:45F hics L-Campus 4:00PM-5:15F PHY General Physics Tran 1:00PM-2:15F	PM T.Bai RITION trition Transfer 5AM K.Vac PM K.Vac PM K.Ko DSOPHY hilosophy Transfer PM A.Fix YSICS s sferable to CSI PM Woodlan	bieri W-606 3.0 units able to CSU/UC divelu W-801 divelu W-839 walskeW-805 3.0 units able to CSU/UC W-804 3.0 units able to CSU/UC W-804 3.0 units J/UC -Unit limit d-Staff W-301
4090 MW 4342 W ETHN-15 M Woodland- 4217 TTH 8162 MW ETHN-30 S Woodland- 7789 MW GEOG-1 PF Woodland- 4978 MW GEOL-8 Ea Woodland- 4525 TTH GEOL-8L Ea Woodland- 8840 TTH	10:30AM-11:45AM 6:00PM-8:50PM Mexican-American Hi 2:30PM-3:45PM urvey of Chicana/O 2:30PM-3:45PM urvey of Chicana/O 4:00PM-5:15PM GEOGRAPI 5:00PM-5:15PM GEOGRAPI 10:30AM-11:45AM GEOLOG rth Science 10:30AM-11:45AM arth Science Laborat	T.Shima istory 3 Transferable t M.Moreno M.Moreno Art 3 Transferable t M.Moreno HY 3 Transferable t J.McCabe tory 1 Transferable t J.McCabe	<i>W-839</i> 3.0 units to <i>CSU/UC</i> 9 W-839 3.0 units to <i>CSU/UC</i> 9 W-839 3.0 units to <i>CSU/UC</i> 8.0 units to <i>CSU/UC</i> W-605 1.0 units to <i>CSU/UC</i> W-605	Woodland-(6326 MW HUSEV-28 S Woodland-(7798 MW HUSEV-30 A Woodland-(7799 F 02/21/20 to LEARN-502 Woodland 4936 NOTE: 5 hrs h instructor. MATH-1A S Woodland-(6345 TTH MATH-1B S	Campus 5:30PM-6:45PM 5kills & Techn of Gro Campus 4:00PM-5:15PM Adult Children of Al Campus 9:00AM-11:50AM 03/27/20 LEARNING S Academic Assist & TBA TBA & Academic Assist & TBA TBA & Campus 1:00AM-11:15AM ingle Variable Calc	Transferab D.Bahneman oup Couns 3 Transferab D.Bahneman Icoholics 1 Transferab D.Bahneman D.Bahneman SKILLS Tutoring 0 D.Pierro to be arranged TICS I-Early Trans ble to CSU/UC - S.Lanier	ble to CSU n W-803 5.0 units ble to CSU 1 W-803 .0 units ble to CSU 1 W-805 2.0 units W-817 with 5.0 units Unit limit W-851 4.0 units	Woodlanc 7850 MW NUTR-10 Woodlanc 6361 MW 6362 TTH 5363 MW PHIL-1 Int Woodlanc 6082 6082 TTH PHIL-2 Et Woodlanc 5364 5365 MW PHYS-2B Woodlanc	4:00PM-5:15F NUT Principles of Nu -Campus 9:00AM-10:15 5:30PM-6:45 Croduction to Ph -Campus 2:30PM-3:45F hics -Campus 4:00PM-5:15F PHY General Physics Tran -Campus 1:00PM-2:15F	PM T.Bai RITION trition Transfer SAM K.Vai PM K.Vai PM K.Ko DSOPHY nilosophy Transfer PM A.Fix YSICS s sferable to CSI PM Woodlan	bieri W-606 3.0 units able to CSU/UC divelu W-801 divelu W-839 walskeW-805 3.0 units able to CSU/UC W-804 3.0 units able to CSU/UC W-804 3.0 units J/UC -Unit limit
4090 MW 4342 W ETHN-15 M Woodland- 4217 TTH 8162 MW ETHN-30 S Woodland- 7789 MW GEOG-1 Ph Woodland- 4978 MW GEOL-8 Ea Woodland- 4525 TTH GEOL-8L Ea Woodland- 8840 TTH GEOL-11L Woodland-	10:30AM-11:45AM 6:00PM-8:50PM Mexican-American Hi Campus 9:00AM-10:15AM 2:30PM-3:45PM urvey of Chicana/O Campus 4:00PM-5:15PM GEOGRAP 4:00PM-5:15PM GEOGRAP 10:30AM-11:45AM GEOLOG rth Science Campus 10:30AM-11:45AM arth Science Laborat 9:00AM-10:15AM Historical Geology	T.Shima istory 3 Transferable t M.Moreno M.Moreno Art 3 Transferable t J.McCabe tory 1 Transferable t J.McCabe	<i>W-839</i> 3.0 units <i>ia CSU/UC</i> 9 W-839 3.0 units 9 W-839 3.0 units 9 W-839 3.0 units <i>ia CSU/UC</i> W-605 3.0 units <i>ia CSU/UC</i> W-605 4.0 units <i>ia CSU/UC</i> W-305 4.0 units <i>ia CSU/UC</i>	Woodland-(6326 MW HUSEV-28 S Woodland-(7798 MW HUSEV-30 A Woodland-(7799 F 02/21/20 to LEARN-502 Woodland 4936 NOTE: 5 hrs la instructor. MATH-1A S Woodland-(6345 TTH MATH-1B S Woodland-(7800 MW	Campus 5:30PM-6:45PM 5kills & Techn of Gro Campus 4:00PM-5:15PM Adult Children of Al Campus 9:00AM-11:50AM 03/27/20 LEARNING S Academic Assist & TBA TBA & Academic Assist & TBA TBA & Campus 9:00AM-11:15AM ingle Variable Calc Campus 9:00AM-11:15AM	Transferable D.Bahneman Oup Couns 3 Transferable D.Bahneman Icoholics 1 Transferable D.Bahneman SKILLS Tutoring 0 D.Pierro to be arranged TICS I-Early Trans ble to CSU/UC - S.Lanier II-Early Tran 4 Transferable to L.Felver	ole to CSU n W-803 6.0 units ole to CSU 1.0 units ole to CSU 1.0 units 0.0 units 0.0 units 0.0 units W-817 with 5.0 units Unit limit W-851 4.0 units o CSU/UC W-318	NUTR-10 Woodlanc 6361 MW 6362 TTH 5363 MW PHIL-1 Int Woodlanc 6082 TTH PHIL-2 Ett Woodlanc 5364 TTH PHYS-2A Woodlanc 5365 MW	4:00PM-5:15F NUT Principles of Nu -Campus 9:00AM-10:19 1:00PM-2:15F 5:30PM-6:45 PHILC troduction to Ph -Campus 4:00PM-3:45F hics L-Campus 4:00PM-5:15F PHY General Physics Tran 1:00PM-2:15F General Physics Tran L-Campus	PM T.Bai RITION trition Transfer SAM K.Vai PM K.Vai PM K.Ko DSOPHY hilosophy Transfer PM A.Fix YSICS s sferable to CSI PM Woodlan	bieri W-606 3.0 units able to CSU/UC divelu W-801 divelu W-839 walskeW-805 3.0 units able to CSU/UC W-804 3.0 units able to CSU/UC W-804 3.0 units J/UC -Unit limit d-Staff W-301 3.0 units J/UC -Unit limit
4090 MW 4342 W ETHN-15 M Woodland- 4217 TTH 8162 MW ETHN-30 S Woodland- 7789 MW GEOG-1 Ph Woodland- 4978 MW GEOL-8 Ea Woodland- 4525 TTH GEOL-8L Ea Woodland- 8840 TTH GEOL-11L	10:30AM-11:45AM 6:00PM-8:50PM Mexican-American Hi Campus 9:00AM-10:15AM 2:30PM-3:45PM urvey of Chicana/O Campus 4:00PM-5:15PM GEOGRAP Mysical Geography Campus 10:30AM-11:45AM GEOLOG rth Science Campus 10:30AM-11:45AM arth Science Laborat 9:00AM-10:15AM Historical Geology	T.Shima istory 3 Transferable t M.Moreno M.Moreno Art 3 Transferable t M.Moreno HY 3 Transferable t J.McCabe tory 1 Transferable t J.McCabe	<i>W-839</i> 3.0 units <i>ia CSU/UC</i> 9 W-839 3.0 units 9 W-839 3.0 units 9 W-839 3.0 units <i>ia CSU/UC</i> W-605 3.0 units <i>ia CSU/UC</i> W-605 4.0 units <i>ia CSU/UC</i> W-305 4.0 units <i>ia CSU/UC</i>	Woodland-G 6326 MW HUSEV-28 S Woodland-G 7798 MW HUSEV-30 A Woodland-G 7799 F 02/21/20 to LEARN-502 Woodland 4936 NOTE: 5 hrs la instructor. MATH-1A S Woodland-G 6345 TTH MATH-1B S Woodland-G 7800 MW 4405 TTH	Campus 5:30PM-6:45PM 5kills & Techn of Gro Campus 4:00PM-5:15PM Adult Children of Al Campus 9:00AM-11:50AM 03/27/20 LEARNING S Academic Assist & TBA TBA & Campus 12:00PM-11:50PM 1:00PM-2:50PM	Transferab D.Bahneman Oup Couns 3 Transferab D.Bahneman Icoholics 1 Transferab D.Bahneman D.Bahneman D.Bahneman D.Bahneman O.Bahneman D.Pierro O.D.Pierro Tutoring 0 D.Pierro S.Lanier II-Early Trans ble to CSU/UC - S.Lanier II-Early Tran 4 Transferable to L.Felver S.Lanier	ble to CSU n W-803 5.0 units ble to CSU n W-803 .0 units ble to CSU n W-805 0.0 units W-805 0.0 units W-817 with 5.0 units Unit limit W-851 4.0 units o CSU/UC W-318 W-851	NUTR-10 Woodlance 6361 MW 6362 TTH 5363 MW PHIL-1 Int Woodlance 6082 6082 TTH PHIL-2 Ett Woodlance 5364 5365 MW PHYS-2A Woodlance 5365 MW PHYS-2B Woodlance 7851 TTH	4:00PM-5:15F NUT Principles of Nu -Campus 9:00AM-10:19 1:00PM-2:15F 5:30PM-6:45 PHILC troduction to Ph -Campus 4:00PM-3:45F hics L-Campus 4:00PM-5:15F PHY General Physics Tran 1:00PM-2:15F General Physics Tran L-Campus	PM T.Bai RITION trition Transfer 5AM K.Vac PM K.Vac PM K.Ko DSOPHY nilosophy Transfer PM A.Fix YSICS sferable to CSI PM A.Shauka	bieri W-606 3.0 units able to CSU/UC divelu W-801 divelu W-839 walskeW-805 3.0 units able to CSU/UC W-804 3.0 units able to CSU/UC W-804 3.0 units J/UC - Unit limit d-Staff W-301 3.0 units J/UC - Unit limit
4090 MW 4342 W ETHN-15 M Woodland- 4217 TTH 8162 MW ETHN-30 S Woodland- 7789 MW GEOG-1 PH Woodland- 4978 MW GEOL-8 Ea Woodland- 4525 TTH GEOL-8L Ea Woodland- 8840 TTH GEOL-11L Woodland- 7966 MW MW	10:30AM-11:45AM 6:00PM-8:50PM Mexican-American Hi Campus 9:00AM-10:15AM 2:30PM-3:45PM urvey of Chicana/O Campus 4:00PM-5:15PM GEOGRAPI hysical Geography Campus 10:30AM-11:45AM GEOLOG rth Science Campus 10:30AM-11:45AM arth Science Laborat 9:00AM-10:15AM Historical Geology Campus 1:00PM-2:15PM & 2:30PM-3:45PM	T.Shima istory 3 Transferable t M.Moreno M.Moreno Art 3 Transferable t J.McCabe tory 1 Transferable t J.McCabe tory 1 Transferable t J.McCabe	<i>W-839</i> 3.0 units 50 <i>CSU/UC</i> 50 <i>W-839</i> 3.0 units 50 <i>CSU/UC</i> 50 <i>W-839</i> 3.0 units 50 <i>CSU/UC</i> 50 <i>W-605</i> 3.0 units 50 <i>CSU/UC</i> 50 <i>W-605</i> 1.0 units 50 <i>CSU/UC</i> 50 <i>W-305</i> 1.0 units 50 <i>CSU/UC</i> 50 <i>W-305</i> 50	Woodland-G 6326 MW HUSEV-28 S Woodland-G 7798 MW HUSEV-30 A Woodland-G 7799 F 02/21/20 to LEARN-502 Woodland 4936 NOTE: 5 hrs la instructor. MATH-1A S Woodland-G 6345 TTH MATH-1B S Woodland-G 7800 MW 4405 TTH MATH-1C M	Campus 5:30PM-6:45PM 5kills & Techn of Gro Campus 4:00PM-5:15PM Adult Children of Al Campus 9:00AM-11:50AM 03/27/20 LEARNING S Academic Assist & TBA TBA & Campus 1BA TBA & Campus Academic Assist & MATHEMA Group Cariable Calc Transferat Sector Campus 9:00AM-11:15AM ingle Variable Calc Campus 12:00PM-1:50PM 1:00PM-2:50PM	Transferab D.Bahneman Oup Couns 3 Transferab D.Bahneman Icoholics 1 Transferab D.Bahneman D.Bahneman D.Bahneman D.Bahneman O.Bahneman D.Pierro O.D.Pierro Tutoring 0 D.Pierro S.Lanier II-Early Trans ble to CSU/UC - S.Lanier II-Early Tran 4 Transferable to L.Felver S.Lanier	ble to CSU n W-803 c.0 units ble to CSU n W-803 .0 units ble to CSU n W-803 .0 units ble to CSU n W-803 .0 units webs 0.0 units W-817 with 5.0 units Unit limit W-851 4.0 units o CSU/UC W-318 W-851 4.0 units	NUTR-10 Woodlance 6361 MW 6362 TTH 5363 MW PHIL-1 Int Woodlance 6082 6082 TTH PHIL-2 Ett Woodlance 5364 5365 MW PHYS-2A Woodlance Yoodlance 5365 Woodlance 7851 PHYS-3A PHYS-3A	4:00PM-5:15F NUT Principles of Nu -Campus 9:00AM-10:15 1:00PM-2:15F 5:30PM-6:45 PHILC troduction to Ph -Campus 2:30PM-3:45F hics -Campus 4:00PM-5:15F PHY General Physics Tran -Campus 1:00PM-2:15F General Physics Tran -Campus 1:00PM-2:15F	PM T.Bai RITION trition Transfer 5AM K.Vac PM K.Vac PM K.Ko DSOPHY hilosophy Transfer PM A.Fix YSICS s sferable to CSI PM Woodlan sferable to CSI PM A.Shauka Laboratory	bieri W-606 3.0 units able to CSU/UC divelu W-801 divelu W-839 walskeW-805 3.0 units able to CSU/UC W-804 3.0 units able to CSU/UC W-804 3.0 units J/UC -Unit limit d-Staff W-301 3.0 units J/UC -Unit limit ut W-301
4090 MW 4342 W ETHN-15 M Woodland- 4217 TTH 8162 MW ETHN-30 S Woodland- 7789 MW GEOG-1 PH Woodland- 4978 MW GEOL-8 Ea Woodland- 4525 TTH GEOL-8L Ea Woodland- 8840 TTH GEOL-11L Woodland- 7966 MW MW	10:30AM-11:45AM 6:00PM-8:50PM Mexican-American Hi Campus 9:00AM-10:15AM 2:30PM-3:45PM urvey of Chicana/O Campus 4:00PM-5:15PM GEOGRAPI hysical Geography Campus 10:30AM-11:45AM GEOLOG rth Science Campus 10:30AM-11:45AM arth Science Laborat 9:00AM-10:15AM Historical Geology Campus 1:00PM-2:15PM & 2:30PM-3:45PM	T.Shima istory 3 Transferable t M.Moreno M.Moreno Art 3 Transferable t J.McCabe tory 1 Transferable t J.McCabe tory 1 Transferable t J.McCabe	<i>W-839</i> 3.0 units <i>io CSU/UC</i> 9. W-839 3.0 units <i>io CSU/UC</i> 9. W-839 3.0 units <i>io CSU/UC</i> 1.0 units <i>io CSU/UC</i> W-605 1.0 units <i>io CSU/UC</i> W-605 1.0 units <i>io CSU/UC</i> W-305 1.0 units <i>io CSU/UC</i> W-305 1.0 units	Woodland-G 6326 MW HUSEV-28 S Woodland-G 7798 MW HUSEV-30 A Woodland-G 7799 F 02/21/20 to LEARN-502 Woodland 4936 NOTE: 5 hrs la instructor. MATH-1A S Woodland-G 6345 TTH MATH-1B S Woodland-G 7800 MW 4405 TTH MATH-1C M	Campus 5:30PM-6:45PM 5kills & Techn of Gro Campus 4:00PM-5:15PM Adult Children of Al Campus 9:00AM-11:50AM 03/27/20 LEARNING S Academic Assist & TBA TBA & Campus 1BA TBA & Campus Academic Assist & MATHEMA Group Cariable Calc Transferat Sector Campus 9:00AM-11:15AM ingle Variable Calc Campus 12:00PM-1:50PM 1:00PM-2:50PM	Transferab D.Bahneman Oup Couns 3 Transferab D.Bahneman Icoholics 1 Transferab D.Bahneman D.Bahneman D.Bahneman D.Pierro O D.Pierro Tutoring 0 D.Pierro Tics I-Early Trans ble to CSU/UC - S.Lanier II-Early Tran 4 Transferable to L.Felver S.Lanier	ble to CSU n W-803 c.0 units ble to CSU n W-803 .0 units ble to CSU n W-803 .0 units ble to CSU n W-803 .0 units webs 0.0 units W-817 with 5.0 units Unit limit W-851 4.0 units o CSU/UC W-318 W-851 4.0 units	NUTR-10 Woodlance 6361 MW 6362 TTH 5363 MW PHIL-1 Int Woodlance 6082 6082 TTH PHIL-2 Ett Woodlance 5364 5365 MW PHYS-2A Woodlance 5365 MW PHYS-2B Woodlance 7851 TTH	4:00PM-5:15F NUT Principles of Nu -Campus 9:00AM-10:15 1:00PM-2:15F 5:30PM-6:45 PHILC troduction to Ph -Campus 2:30PM-3:45F hics L-Campus 4:00PM-5:15F PHY General Physics Tran L-Campus 1:00PM-2:15F General Physics Tran L-Campus 1:00PM-2:15F General Physics Tran	PM T.Bai RITION trition Transfer 5AM K.Vac PM K.Vac PM K.Ko DSOPHY hilosophy Transfer PM A.Fix YSICS s sferable to CSI PM Woodlan sferable to CSI PM A.Shauka Laboratory	bieri W-606 3.0 units able to CSU/UC divelu W-801 divelu W-839 walskeW-805 3.0 units able to CSU/UC W-804 3.0 units able to CSU/UC W-804 3.0 units J/UC -Unit limit d-Staff W-301 3.0 units J/UC -Unit limit ut W-301 1.0 units J/UC -Unit limit
4090 MW 4342 W ETHN-15 M Woodland- 4217 TTH 8162 MW ETHN-30 S Woodland- 7789 MW GEOG-1 PH Woodland- 4978 MW GEOL-8 Ea Woodland- 4525 TTH GEOL-8L Ea Woodland- 8840 TTH GEOL-11L Woodland- 7966 MW MW	10:30AM-11:45AM 6:00PM-8:50PM Mexican-American Hi Campus 9:00AM-10:15AM 2:30PM-3:45PM urvey of Chicana/O Campus 4:00PM-5:15PM GEOGRAP nysical Geography Campus 10:30AM-11:45AM GEOLOG rth Science Campus 10:30AM-11:45AM arth Science Laborat 9:00AM-10:15AM Historical Geology Campus 1:00PM-2:15PM & 2:30PM-3:45PM HEALTH ealth and Life Style C	T.Shima istory 3 Transferable t M.Moreno M.Moreno Art 3 Transferable t J.McCabe tory 1 Transferable t J.McCabe tory 1 Transferable t J.McCabe	<i>W-839</i> 3.0 units <i>io CSU/UC</i> 9. W-839 3.0 units <i>io CSU/UC</i> 9. W-839 3.0 units <i>io CSU/UC</i> 1.0 units <i>io CSU/UC</i> W-605 1.0 units <i>io CSU/UC</i> W-605 1.0 units <i>io CSU/UC</i> W-305 1.0 units <i>io CSU/UC</i> W-305 1.0 units	Woodland-(6326 MW HUSEV-28 S Woodland-(7798 MW HUSEV-30 A Woodland-(7799 F 02/21/20 to LEARN-502 Woodland 4936 NOTE: 5 hrs la instructor. MATH-1A S Woodland-(6345 TTH MATH-1B S Woodland-C 7800 MW 4405 TTH MATH-1C M Woodland-C	Campus 5:30PM-6:45PM Skills & Techn of Gro Campus 4:00PM-5:15PM Adult Children of Al Campus 9:00AM-11:50AM 03/27/20 LEARNING S Academic Assist & TBA TBA & TBA TBA & Academic Assist & TBA TBA & TBA TBA & Academic Assist & MATHEMAT ingle Variable Calc Transferat 9:00AM-11:15AM ingle Variable Calc Campus 9:00PM-1:50PM 1:00PM-2:50PM 1:00PM-2:50PM	Transferable D.Bahneman Oup Couns 3 Transferable D.Bahneman Icoholics 1 Transferable D.Bahneman O.B	ble to CSU n W-803 c.0 units ble to CSU n W-803 c.0 units ble to CSU n W-805 c.0 units webs n W-805 c.0 units webs c.0 units W-817 with 5.0 units Unit limit W-851 4.0 units o CSU/UC W-851 c.0 units	NUTR-10 Woodlance 6361 MW 6362 TTH 5363 MW PHIL-1 Int Woodlance 6082 6082 TTH PHIL-2 Ett Woodlance 5364 5365 MW PHYS-2A Woodlance Woodlance 5365 FHYS-2B Woodlance PHYS-3A Woodlance Woodlance 7851 TTH PHYS-3A	4:00PM-5:15F NUT Principles of Nu -Campus 9:00AM-10:15 1:00PM-2:15F 5:30PM-6:45 PHILC troduction to Ph -Campus 2:30PM-3:45F hics I-Campus 4:00PM-5:15F General Physics Tran I-Campus 1:00PM-2:15F General Physics Tran I-Campus 1:00PM-2:15F General Physics Tran I-Campus	PM T.Bai RITION trition Transfer 5AM K.Vac PM K.Vac PM K.Ko DSOPHY milosophy Transfer PM A.Fix Transfer PM A.Fix Sferable to CSC PM Woodlan sferable to CSC PM A.Shauka Laboratory Sferable to CSC PM Noodlan	bieri W-606 3.0 units able to CSU/UC divelu W-801 divelu W-839 walskeW-805 3.0 units able to CSU/UC W-804 3.0 units able to CSU/UC W-804 3.0 units J/UC - Unit limit d-Staff W-301 1.0 units J/UC - Unit limit d-Staff W-301 1.0 units
4090 MW 4342 W ETHN-15 M Woodland- 4217 TTH 8162 MW ETHN-30 S Woodland- 7789 MW GEOG-1 PF Woodland- 4978 MW GEOL-8 Ea Woodland- 4525 TTH GEOL-8L Ea Woodland- 8840 TTH GEOL-11L Woodland- 7966 MW MW	10:30AM-11:45AM 6:00PM-8:50PM Mexican-American Hi Campus 9:00AM-10:15AM 2:30PM-3:45PM urvey of Chicana/O Campus 4:00PM-5:15PM GEOGRAP nysical Geography Campus 10:30AM-11:45AM GEOLOG rth Science Campus 10:30AM-11:45AM arth Science Laborat 9:00AM-10:15AM Historical Geology Campus 1:00PM-2:15PM & 2:30PM-3:45PM HEALTH ealth and Life Style C	T.Shima istory 3 Transferable t M.Moreno M.Moreno Art 3 Transferable t J.McCabe tory 1 Transferable t J.McCabe tory 1 Transferable t J.McCabe	<i>W-839</i> 3.0 units <i>ia CSU/UC</i> 9 W-839 3.0 units <i>ia CSU/UC</i> 9 W-839 3.0 units <i>ia CSU/UC</i> 9 W-605 3.0 units <i>ia CSU/UC</i> 1.0 units <i>ia CSU/UC</i> W-605 1.0 units <i>ia CSU/UC</i> W-305 1.0 units <i>ia CSU/UC</i> W-305 1.0 units <i>ia CSU/UC</i> <i>ia CSU/UC</i>	Woodland-(6326 MW HUSEV-28 S Woodland-(7798 MW HUSEV-30 A Woodland-(7799 F 02/21/20 to LEARN-502 Woodland 4936 NOTE: 5 hrs la instructor. MATH-1A S Woodland-(6345 TTH MATH-1B S Woodland-C 7800 MW 4405 TTH MATH-1C M Woodland-C	Campus 5:30PM-6:45PM 5kills & Techn of Gro Campus 4:00PM-5:15PM Adult Children of Al Campus 9:00AM-11:50AM 03/27/20 LEARNING S Academic Assist & TBA TBA & Campus TBA TBA & Campus TBA TBA & Campus 9:00AM-11:15AM ingle Variable Calc Transferat 9:00AM-11:15AM ingle Variable Calc Campus 1:00PM-2:50PM Aultivariable Calcul Campus 1:00PM-2:50PM	Transferable D.Bahneman Oup Couns 3 Transferable D.Bahneman Icoholics 1 Transferable D.Bahneman O.B	ble to CSU n W-803 c.0 units ble to CSU n W-803 c.0 units ble to CSU n W-805 c.0 units webs n W-805 c.0 units webs c.0 units W-817 with 5.0 units Unit limit W-851 4.0 units o CSU/UC W-851 c.0 units	NUTR-10 Woodlance 6361 MW 6362 TTH 5363 MW PHIL-1 Int Woodlance 6082 6082 TTH PHIL-2 Ett Woodlance 5364 5365 MW PHYS-2A Woodlance Woodlance 5365 FHYS-2B Woodlance PHYS-3A Woodlance Woodlance 7851 TTH PHYS-3A	4:00PM-5:15F NUT Principles of Nu I-Campus 9:00AM-10:15 1:00PM-2:15F 5:30PM-6:45 PHILC croduction to Ph I-Campus 2:30PM-3:45F hics I-Campus 4:00PM-5:15F General Physics Tran I-Campus 1:00PM-2:15F General Physics Tran I-Campus 2:30PM-5:20F General Physics Tran	PM T.Bai RITION trition Transfer 5AM K.Vac PM K.Vac PM K.Ko DSOPHY nilosophy Transfer PM A.Fix YSICS sferable to CSI PM Woodlan sferable to CSI PM A.Shauka Laboratory sferable to CSI PM Woodlan	bieri W-606 3.0 units able to CSU/UC divelu W-801 divelu W-839 walskeW-805 3.0 units able to CSU/UC W-804 3.0 units able to CSU/UC W-804 3.0 units J/UC -Unit limit d-Staff W-301 1.0 units J/UC -Unit limit d-Staff W-301

W(

DODLAND CAMPUS— SPRING 2020

Woodland Campus — Spring 2020 **PHYS-4A Mechanics** 4.0 units SIGN-2 Sign Language Studies II 4.0 units SPECH-6 Small Group Communication 3.0 units Transferable to CSU/UC -Unit limit Transferable to CSU/UC Transferable to CSU/UC Woodland-Campus Woodland-Campus Woodland-Campus 10:30AM-11:45AM & A.Shaukat W-301 3996 MW 6367 MW 10:00AM-11:50AM C.Hillenbrand W-803 5910 TTH 10:30AM-11:45AM N.Turney W-808 2:30PM-5:20PM W 5911 MW 10:30AM-11:45AM D.Nucum W-808 5108 MW SOCIOLOGY 5:30PM-6:45PM J.Morioka W-808 PHYS-4C Thermodyn, Light, Modern Physic 4.0 units SOCIL-1 Introduction to Sociology 3.0 units Transferable to CSU/UC -Unit limit Transferable to CSU/UC SPECH-7 Interpersonal Communication 3.0 units Woodland-Campus Transferable to CSU/UC Woodland-Campus 10:30AM-11:45AM & A.Shaukat W-301 5283 TTH 7856 MW 5:30PM-6:45PM M.Blair-Medeiros W-807 Woodland-Campus TH 2:30PM-5:20PM 1:00PM-2:15PM <u>On-Line</u> 5913 MW C.Howerton W-808 9383 TBA TBA **K.Easley** WNET POLITICAL SCIENCE SPECH-13 Intro to Communication Studies 3.0 units 01/13/20 to 03/13/20 POLSC-1 Intro. to American Government 3.0 units Transferable to CSU 9841 TBA N.Kirschner WNET TBA Transferable to CSU/UC Woodland-Campus 02/24/20 to 05/01/20 **Woodland-Campus** 7861 MW 2:30PM-3:45PM C.Howerton W-808 WNET 9384 TBA TBA **K.Easley** 5371 M 1:00PM-3:50PM H.Spaulding W-804 03/14/20 to 05/18/20 STATISTICS 5369 S 8:00AM-11:35AM R.Arambula W-318 STAT-1 Introduction to Statistical Methods 4.0 units 02/22/20 to 05/16/20 SOCIL-2 Social Problems 3.0 units Transferable to CSU/UC <u>On-Line</u> Transferable to CSU/UC Woodland-Campus 9370 TBA TBA D.Stone WNET Woodland-Campus 3870 T 8:00AM-10:15AM & M.Clark W-806 9443 TBA TBA D.Stone WNET 7842 TTH 9:00AM-10:15AM N.Kirschner W-314 TH 8:00AM-8:50AM & NOTE: This course is offered via interactive broadcast education TH 9:00AM-10:15AM W-844 **POLSC-3** Comparative Govern/Politics 3.0 units from the Woodland Campus to the Lake County Campus. Students Transferable to CSU must attend the specified days/times at the campus in which they are 3862 M 10:30AM-12:45PM & Woodland-Staff W-806 registered. Woodland-Campus W 10:30AM-11:20AM & 7854 TTH 5:30PM-6:45PM R.Arambula W-839 W 11:30AM-12:45PM W-844 5377 MW 1:00PM-2:15PM N.Kirschner W-314 NOTE: This course is offered via interactive broadcast education 3864 M 12:00PM-2:15PM & M.Clark W-806 PSYCHOLOGY from the Woodland Campus to the Colusa County Campus. Students 12:00PM-12:50PM & W must attend the specified days/times at the campus in which they are **PSYCH-1A General Psychology** 3.0 units W 1:00PM-2:15PM W-844 registered. Transferable to CSU/UC 1:00PM-3:15PM & 3868 T Woodland-Staff W-806 Woodland-Campus TH 1:00PM-1:50PM & SOCIL-6 Sociology of Sex and Gender 3.0 units 3993 MW 9:00AM-10:15AM W-804 J.Bonner Transferable to CSU/UC TH 2:00PM-3:15PM W-844 3989 TTH 10:30AM-11:45AM A.Buckley W-804 Woodland-Campus 3866 T 3:30PM-5:45PM & S.Bassi W-806 3988 W 1:00PM-3:50PM A.Buckley W-804 6378 TTH 5:30PM-6:45PM M.Blair-MedeirosW-807 TH 3:30PM-4:20PM & 5:30PM-6:45PM 3995 TTH K.Coughlin W-804 TH 4:30PM-5:45PM W-844 SOCIL-8 Social Science Research Methods 3.0 units PSYCH-7 Research Methods in Psychology 3.0 units 3865 M 4:30PM-6:45PM & H.Bovd W-806 Transferable to CSU/UC 4:30PM-5:20PM & Transferable to CSU/UC W Woodland-Campus 5:30PM-6:45PM W W-844 Woodland-Campus 6379 TTH 10:30AM-11:45AM N.Kirschner W-844 A.Buckley W-804 3992 TTH 9:00AM-10:15AM 7:00PM-9:15PM & 3867 M H.Boyd W-806 7:00PM-7:50PM & W SPANISH **PSYCH-22 Social Psychology** 3.0 units Transferable to CSU/UC SPAN-1 Elementary Spanish I W 8:00PM-9:15PM W-844 4.0 units Transferable to CSU/UC -Unit limit Woodland-Campus STAT-100 Algebra Supt for Intro Stat Meth 1.0 units Woodland-Campus 3990 MW 10:30AM-11:45AM A.Buckley W-804 Woodland-Campus 9:00AM-12:50PM X.Delgadillo W-839 4992 S 10:30AM-10:45AM & M.Clark 3874 TTH W-806 PSYCH-33 Personal and Social Adjustment 3.0 units ΤТΗ 10:45AM-11:20AM SPAN-2 Elementary Spanish II 4.0 units Transferable to CSU/UC Transferable to CSU/UC -Unit limit 3871 MW 2:30PM-2:45PM & M.Clark W-806 Woodland-Campus MW 2:45PM-3:20PM Woodland-Campus 3991 TTH 2:30PM-3:45PM T.Sasano W-606 5:00PM-6:50PM 5106 MW X.Delgadillo W-841 3875 TTH 6:00PM-6:15PM & S.Bassi W-806 ΤТΗ 6:15PM-6:50PM **PSYCH-41** Lifespan Development 3.0 units Transferable to CSU/UC SPAN-20A Spanish for Spanish Speakers I 4.0 units Transferable to CSU/UC -Unit limit THEATRE ARTS On-Line Woodland-Campus THART-33 History of Film 3.0 units 9120 TBA TBA A.Buckley WNET 5:00PM-6:50PM 8036 MW W-848 E.Barela Transferable to CSU/UC 9820 TBA TBA A.Buckley WNET Woodland-Campus 9924 TBA TBA NET T.Sasano SPEECH 5109 TTH 4:00PM-5:15PM D.White W-605 SPECH-1 Public Speaking 3.0 units **PSYCH-46 Abnormal Psychology** 3.0 units Transferable to CSU/UC THART-34 Introduction to Film 3.0 units Transferable to CSU/UC Woodland-Campus Transferable to CSU/UC **On-Line** N.Turney 7860 TTH 9:00AM-10:15AM W-808 Woodland-Campus 9122 TBA A.Buckley TBA WNET 3905 MW 1:00PM-2:15PM D.Nucum W-843 7857 TTH 2:30PM-3:45PM D.White W-605 7858 TTH 1:00PM-2:15PM W-808 N.Turney SIGN LANGUAGE 3907 MW 4:00PM-5:15PM J.Morioka W-808 4.0 units SIGN-1 Sign Language Studies I

20

Woodland-Campus

02/22/20 to 05/16/20

8:00AM-11:35AM

3994 TTH 5:00PM-6:50PM C.Hillenbrand W-805

Transferable to CSU/UC - Unit limit 3909 S



ATTEND THE FIRST DAY OF CLASS

J.Morioka W-808

Information and expectations presented in the first class meeting are critical to successfully participate in each class. If the class has a WAIT LIST, students enrolled in that class who do not attend the FIRST day may be dropped.

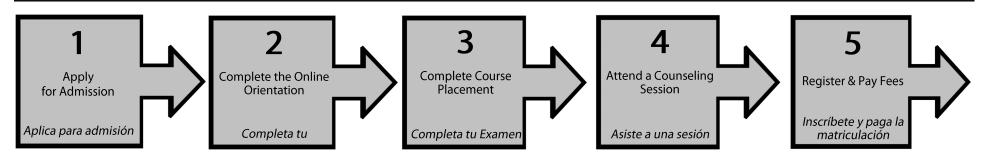
DO NOT ASSUME THAT THE INSTRUCTOR WILL AUTOMATICALLY DROP YOU.

Students are responsible for dropping themselves to qualify for

The WCC Catalog is your reference document for detailed degree, course or college information.

REGISTRATION & ENROLLMENT INFORMATION

Steps to Enrolling - Pasos Para Inscribirse



WCC Enrollment Process (Matriculation) - Información sobre Matriculación o Inscripción

Matriculation is a process that enhances student access to the California Community Colleges and promotes and sustains the efforts of credit students to be successful in their educational endeavors. The goals of matriculation are to ensure that all students complete their college courses, persist to the next academic term, and achieve their educational objectives through the assistance of the student-direct components of the matriculation process: admissions, orientation, course placement, counseling, and student follow-up. Here are the steps to follow to become a new student at Woodland Community College.

STEP 1: Apply for Admission

If you have not yet applied for admission to Woodland Community College, please <u>Apply Now!</u> complete the California Community College application (CCCApply) online and submit before continuing to Orientation. After submitting your application for admission, you will receive an email message with the important steps to follow to become a WCC student. A WebAdvisor account will be activated within 20-30 minutes after you complete your application for admission. This account will allow you to complete the Online Orientation.

STEP 2: Complete the Online Orientation

Before taking the online orientation, you will need to look up your WebAdvisor User ID. Your WebAdvisor User ID is the first initial of your last name (capitalized) followed by your 7 digit student ID number (i.e. L0123456). If you do not know your 7 digit student ID number, you can retrieve your <u>WebAdvisor User ID</u> <u>here</u> by clicking on the "Login and Password Info" link upper right hand corner of the WebAdvisor homepage. NOTE: If you did not provide a social security number in your OpenCCC application, you will need to visit the Admissions & Records office to receive your student ID number.

Once you have your WebAdvisor User ID, access the online orientation here, and enter your WebAdvisor User ID and password. If you are new to YCCD and have NEVER logged into any of our YCCD systems, your **default** password schema is: First letter of your First name (UPPERCASE), First letter of your legal last name (lowercase), Last 4 digits of your Social Security Number (<u>if no SSN, then use last 4</u> <u>digits of Student ID #</u>), 2 digit designation of your birth month (e.g., April=04) (i.e, Wc123404). For more help, visit: http://help.yccd.edu/article/portalguard/

STEP 3: Complete College Placement

After completion of the online orientation quiz, you should meet with a WCC Counselor to determine placement.

Your high school transcript/grades, and/or the placement by a counselor, will enable you and your WCC counselor to choose the right courses for your first semester at WCC.



ASSEMBLY BILL 705 & PLACEMENT

STEP 4: Attend a Counseling Session

After completing the online orientation quiz, you will need to meet with a Counselor. It is recommended that you bring your high school transcript (if available) or transcript information when you meet with a counselor. With the help of the counselor, you will select courses in which you will enroll during your first semester at WCC. Be sure to attend your counseling session in order to be cleared for registration. Call the Counseling Office to schedule an appointment: WCC (530) 661-5703; CCC (530) 668-2500; LCC (707) 995-7900.

STEP 5: Register & Pay Fees

On or after your Priority Registration Date, register and pay your fees online through WebAdvisor. Be sure to observe the TEN DAYS TO PAY rule to avoid being dropped from your courses for nonpayment. If you believe you are eligible for Financial Aid and/or the California College Promise Grant (formerly Board of Governors enrollment fee waiver), apply through the Financial Aid office before registering.

NOTE: Be sure to attend the first meeting of each of your classes, and best wishes as you begin your studies at Woodland Community College.

Matriculation Exemption:

Certain students, because of their educational background and plans for study, are exempted from Matriculation requirements. If two or more of the following criteria apply to you, please email <u>WCCAdmissionsInfo@yccd.edu</u> stating your full name as entered on your application for admission and your Student ID number, along with the numbers of the **two or more** exemption criteria that apply to you:

- 1. Have completed an associate or higher degree (verification required provide a copy of the degree or transcripts)
- 2. Will be enrolling in performance classes only (e.g. music, drama, physical education activity classes)
- 3. Enrolling in fewer than six units
- 4. Not planning to earn a degree or certificate
- 5. Enrolling in job-skill upgrade, self-improvement or general interest courses
- 6. Enrolling in classes for which you have previous training, i.e., firefighter taking an E.M.T. class
- 7. You are planning on enrolling in the Fire Academy
- 8. Still attending high school and attempting to enroll in a college course(s) through the Dual Enrollment program

CURRENT HIGH SCHOOL STUDENTS:

The Yuba Community College District may accept as a Part-time student, eligible high school students who have <u>completed</u> the eighth grade.

See your High School Counselor for details and form.

This special program is permitted under Education Code regulations, and enrollment is limited to the following restrictions.

- 1. Student must have completed the 8th grade;
- 2. Students must meet with their high school counselor in addition to college counselor for enrollment guidance.
- 3. Student must complete the prerequisites for courses with required

As one of the mandates of Assembly Bill (AB 705) passed in Fall of 2017, Woodland Community College is changing the way that students are placed in their English and Math classes!

All students are placed based on their high school GPA and coursework. Students who did not complete at least 10th grade in a U.S. high school, graduates of a non-U.S. high school or international students, will need to complete the Guided Self-Placement process.

The Guided Self-Placement began in Summer 2019.

If you speak a language other than English and feel you would benefit from taking classes in our English for Multilingual Students, please schedule an appointment to see a Counselor at 530-661-5703. prerequisites (i.e., English, math, reading, etc.). The course placement with a counselor can be taken to demonstrate level. <u>PICTURE I.D. IS REQUIRED.</u>

- 4. Students should enroll in college level courses (courses numbered 1-99). No Physical Education courses allowed.
- 5. For charter/home schooled students: Present a grade equivalency certificate documenting grade level achieved; submit copy of the affidavit submitted to the State or County Office of Education to document the student's involvement in an educational process.

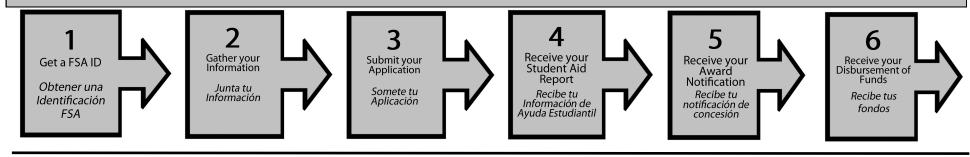
6. Register starting December 9, 2019 in person.

According to AP 5020 and AP 5030 high school student's enrollment and health fees are waived. Exception: High school students in a full-time status are required to pay both enrollment and health fees. (**NOTE:** Dual enrolled students do NOT obtain continuing student status (per Education Code) and are not eligible for Web registration.)

High School Students must also follow the enrollment steps above. They also <u>must</u> obtain the High School Recommendation Form from their high school counselor and collect the necessary signatures. <u>This must be done prior to</u> registering.

FINANCIAL AID INFORMATION

Financial Aid Information - Información sobre Ayuda Financiera



STEP 1: Get a FSA ID

The Department of Education FSAID serves as the electronic signature on the FAFSA and other federal aid documents for students and parents. http://www.fsaid.ed.gov.

STEP 2: <u>Gather your Information</u>

You will need personal information such as your Social Security Number (SSN), driver's license number, your Alien Registration Number (if you are not a U.S. citizen), and Federal tax information or tax returns (including W-2 information) to complete your FAFSA. Dependent students will also need this information for their parents.

STEP 3: Submit your Application

Woodland Community College Federal School Code is: 041438. Complete your FREE Application for Federal Student Aid (FAFSA), or California DREAM Act Application, if cannot submit the FAFSA

HELPFUL HINTS:

- Save often: Save your application frequently. If you lose your internet connection, you'll have a copy of the data you've already entered.
- Get Help: Click on the 'Help' button or stop by your Financial Aid Office. .
- Sign and Submit: Sign and submit your application. If you are a dependent student, your parents will also need to sign your application. Once you sign and submit your application, you will receive a confirmation number.

STEP 4: <u>Receive your Student Aid Report</u>

Once your application is processed you will receive a Student Aid Report. The college will also receive a copy of your report electronically. The college will begin processing your report and send you an email with additional information, as needed. Please update any information and provide verification once the college has requested documents.

STEP 5: <u>Receive your Award Notification</u>

You will receive email notification of your award letter availability from the Financial Aid Office. Your WebAdvisor account will have the most current award information. You can print your award letter from your WebAdvisor account.

STEP 6: Receive your Disbursement of Funds

Financial aid funds are disbursed according to the payment schedule posted on the colleges website. Payments begin on a weekly basis, starting the first week of the semester. You must be enrolled, have an award, and a complete financial aid file before payment can be made. You must be making satisfactory academic progress to continue receiving financial aid. If you drop your classes you may need to repay funds. Disbursement of funds may be held for several reasons, such as disenrollment, insufficient number of units, academic progress, holds, or missing information.

What else is needed?

Check out the Financial Aid Guide posted on the website for additional information. Complete all the units you are enrolled in, with a 2.00 GPA or higher. Keep your mailing address and phone number current. Contact the Financial Aid Office if you have any questions. Be sure to frequently check your YCCD email.

Satisfactory Academic Progress (SAP)

Federal regulations require all students who receive federal financial aid maintain SAP in their course of study, regardless of whether they have ever applied for or received financial aid. Yuba Community College District, through the Financial Aid Office, monitors that progress using Quantitative, Qualitative, and Maximum Time Frame criteria.

All standards are checked at the end of each semester during the academic year for all the periods a student is enrolled.

Quantitative: A student is required to successfully complete at least 70% of all attempted units each semester and cumulative to ensure an acceptable pace of progression toward completion of their selected academic program within a maximum time frame.

Qualitative: A student is required to maintain a Grade Point Average of at least 2.0 for each semester enrolled in and cumulative.

Maximum Time Frame: Time frame is used to determine the maximum number of units for which a student may receive financial aid for their academic program.. Remedial, transfer and ESL credits are included in the calculation of maximum time frame.

ssociate Degree: maximum allowed is 90 units

Federal Student Aid Programs

Pell Grant: This grant is awarded to students with financial need based on the student's Expected Family Contribution (EFC). A student's EFC may be found on the Student Aid Report (SAR) that is received after FAFSA completion (See Step 2 in the column on the left of this page). The award varies based on the number of units a student is enrolled in each semester. The student must be enrolled in approved courses. A student may not receive Pell grant funds from more than one school at a time. The maximum lifetime eligibility is the equivalent of 6 years of school at full-time enrollment, or 600%.

Federal Work-Study (FWS): These funds are awarded to students who demonstrate financial need and an interest in FWS on the FAFSA. FWS provides part-time employment on campus. Funds are limited and awarded on a first-come, first-serve basis. Must be enrolled in at least 6 units.

Federal Supplemental Educational Opportunity Grant (FSEOG): These funds are limited and awarded to students who are enrolled in at least 6 units with exceptional financial need as determined by the Financial Aid Office.

Federal Direct Loans: Direct subsidized and unsubsidized loans are federal student loans for eligible students to help cover the cost of higher education. The U.S. Department of Education offers eligible students at participating schools Direct Subsidized Loans and Direct Unsubsidized Loans, sometimes referred to as Stafford or Direct Stafford Loans. Student loans are a long-term obligation and are offered with specific payment terms. Students interested in applying for loans should contact the FA Office of their campus for specific eligibility criteria, application materials, and required documents.

California Student Aid Programs

California College Promise Grant (CCPG): The CCPG Fee Waiver waives enrollment fees (tuition) for students who meet the eligibility requirements. California residents and eligible AB 540 students may apply. Residency and AB 540 eligibility is determined by Admissions and Records.

Woodland CC Promise: Starting in fall 2018, the Woodland Community College Promise will pay tuition for first-time, full-time Woodland Community College students who are California residents of AB540 eligible and completed a Free Application for Federal Student Aid (FAFSA) or California Dream Act Application (CADAA). WCC Promise is not based on financial need, and covers semester tuition up to 15 units. Student fees are paid upon eligibility confirmation; students do not receive direct cash disbursements. Eligible students may retain the Promise award for up to two consecutive academic years. The WCC FA Office will award the Promise to eligible students upon completion of the FAFSA or CADAA.

Cal Grant: The California Student Aid Commission (CSAC) administers the Cal Grant program. These funds are awarded to California residents who filed a FAFSA or California DREAM Act Application and Cal Grant GPA Verification form by the March 2nd or September 2nd deadline and demonstrate financial need.

Students must be enrolled in an approved degree or eligible certificate program and be enrolled in at least 6 units per semester. For additional information, visit the CSAC website at www.csac.ca.gov.

Chafee: The California Chafee Grant is a grant for current or former California foster youth to help pay for college or career and technical training.

To qualify, you must:

- Be a current or former foster youth •
- Not have reached your 22nd birthday as of July 1 of the award year
- Have financial need

For additional information visit the Chafee website at www.chafee.csac.ca.gov.

Student Success Completion Grant (SSCG): This is a supplemental grant program for full-time, Cal Grant B or C recipients. SSCG encourages students to persist to their education goal by maintaining full time status, and further incentives 15-unit semester enrollment. Students who enroll in, and successfully complete, 15 units per semester will complete their education goal(s) faster, and may be eligible to receive a larger SSCG award amount. Students who are eligible to reiceve SSCG will be awarded by the WCC FA Office automatically and do not need to complete a separate application.

Scholarships

- Transfer: maximum allowed is 90 units
- Certificate: maximum allowed is 45 units

Failure to meet SAP standards will place a student in warning or terminated status. Students should read the complete SAP policy contained in the Financial Aid Guide available at wcc.yccd.edu.

If a student drops classes before the next disbursement of their financial aid, their second disbursement will be adjusted to reflect their new enrollment status.

If a student drops or withdraws from all of their classes prior to completing 60% of the term, it will affect their eligibility for financial aid and could result in the student having to repay all or a portion of the financial aid received.

Students are notified of their SAP status via their student YCCD email. It is important students activate their student email account and check their email frequently.

TYPES OF FINANCIAL AID

There are several types of financial aid available to students, including grants, work-study, and scholarships. Financial aid awards are based on program eligibility, financial need and the amount of funds available. For additional information, visit the Financial Aid website at wcc.yccd.edu or stop by the Financial Aid Office located in the 700 Building.

A number of scholarships are available through the Yuba Community College District Foundation and other donors. Scholarships are awarded based upon various criteria, including financial need, grade point average, career goals, and extracurricular activities. Scholarship enrollment requirements vary.

The Foundation Scholarship Application is available online at wcc.yccd.edu/student/ financialaid/scholarships. Other donor sponsored scholarships are posted on the Scholarship Opportunities board located in the Eagle's Perch.

STUDENT FINANCIAL AID DISBURSEMENTS

BankMobile: Woodland Community College, as part of the Yuba Community College District, has changed the way we disburse financial aid funds to our students. Students will be offered two payment options:

- BankMobile Debit Card (Vibe Account), or
- Direct Deposit into your bank account

Students will receive a refund selection kit issued by BankMobile during the first term they register in a class. Look for the kit to be delivered in a green envelope, like this one shown below.



FEES & REFUNDS

The enrollment fee is subject to change and is established by the State Legislature. If fees are increased by the State Legislature after publication of the schedule, students will be billed for the additional fees. All fees are due to the college at the time of enrollment. No future enrollments may take place until all debts are paid. Fees may be paid by cash, check, VISA, MasterCard, Discover, ATM, or fee waiver. Students can be dropped from their courses if fees are not paid within 10 days from time of enrollment (see 10 Days to Pay Policy).

FEE	AMOUNT	REQUIRED OF				
Enrollment Fee	\$46 per unit—Fees are set by the State. (If fee is increased, students are billed at the new rate.)	All students, except those eligible for the California College Promise Grant (CCPG) and dual enrolled students				
		All Students, except:				
Health Services Fee	\$10 per semester (Non-refundable)	Students who depend exclusively upon prayer for healing in accordance with the teachings of a bona fide religious sect, denomination, or organization				
		Students enrolled in apprenticeship programs				
		Students admitted as special part-time students (K-12 students)				
Non-Resident Tuition	\$265 per unit, in addition to enrollment fee	All non-resident students (from another state). Dual enrolled students are exempt.				
International Student Tuition	\$265 per unit, in addition to enrollment fee	All non-resident international students (from another country).				
Parking Decals	\$40 fee for a semester pass or \$2.00 per day (CCPG = \$20 per semester) \$20 Summer Session \$15 per semester, motorcycle	All vehicles using campus parking facilities for all events must display appropriate permit or decal.				
EFFECTIVE Fall 2019:						
ALL students must pay the Health Services Fee, *except Dual Enrollment/High School Students.						
American Opportunity (Hope) and/or Lifetime Learning Tax Credits/Taxpayer Relief Act of 1997 In accordance with the Taxpayer Relief Act of 1997, the District will send in-						

In accordance with the Taxpayer Relief Act of 1997, the District will send information required by the IRS to eligible students. Please check with your tax preparer to determine if you are eligible to take advantage of this tax credit.

REFUNDS:

Deadline for Short Term Classes:

You *must* drop your class by the end of the *second* class meeting to receive a refund if the class meets fewer than 30 meeting days. Adds and drops should be processed through WebAdvisor.

If your class has more than 30 meeting days:

31-40 days - end of 3rd class meeting

41-50 days - end of 4th class meeting

51-60 days - end of 5th class meeting

Deadline for Full Term Spring Classes: January 24, 2020

Refund dates VARY for each short-term class. See the refund deadline information for short-term classes. Contact the Registration Office for more information on the refund dates in EACH short-term class.

A \$10.00 processing fee is charged for refunds. Students must make a request for a fee refund through the on-line request form in WebAdvisor. If fees were paid by check, there will be a 3 week waiting period before the refund can be processed. For fees paid by credit card, the refund will be credited back to the original card used. Please allow up to four weeks processing time for cash and credit card refunds. E-mail cashier@yccd.edu for the status of your refund.

RETURN TO TITLE 4 (R2T4). Students who drop completely or withdraw from classes prior to completing 60% of the term may be required to repay any unearned federal funds to Yuba Community College District, or to the Department of Education, per Federal regulations.

10 Days to Pay

Students have 10 days to pay for their classes from the time of registration. Students who have not paid their fees within 10 days may be dropped for non-payment.

To avoid being dropped from your classes take one of the following steps:

- 1.) Pay for your classes in full; OR
- 2.) Complete a California College Promise Grant (CCPG) application with Financial Aid **PRIOR** to registration; **OR**
- 3.) Sign up for a payment plan online through WebAdvisor. Students are responsible for making payment arrangements. Those who do not make payments may be dropped from one or more classes. Once you have registered you will be able to see your status in WebAdvisor and through NelNet's website: http://mypaymentplan.com.
- 4.) IMPORTANT: Students are responsible for any fees incurred and grades received. It is the student's responsibility to drop classes by the State-mandated refund deadline to avoid fee obligations and they must be aware of all other published deadlines. (Once classes begin, non-attendance or non-payment does not release the student from his/her responsibility and may result in student fee debt and failing grades being awarded).

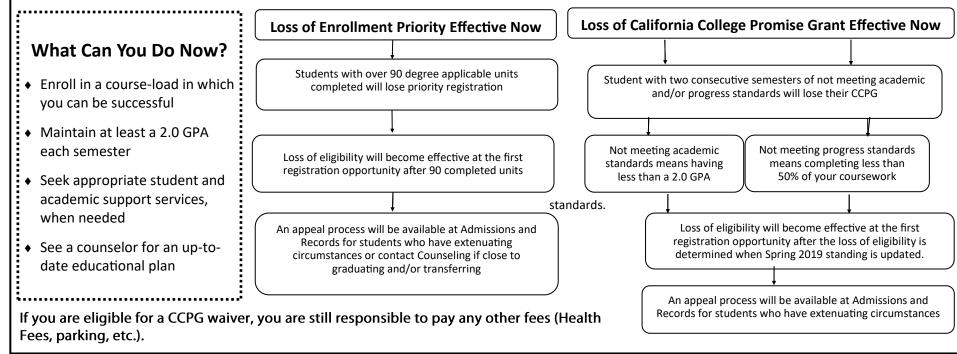
Make sure your fees are paid so your classes are secure before the term starts.

Exception: Veteran and military affiliated students using Chapter 33 (Post 9/11) Chapter 31 (Vocational Rehab) benefits will not be dropped for nonpayment.



Loss of California College Promise Grant and Enrollment Priority California Community College's Chancellor Office

SB 1456 establishes the Student Success Act of 2012 and requires any college or district receiving funds to provide support services including orientation, assessment, counseling and education planning. Students qualifying for a California College Promise Grant (CCPG) are required to identify, upon enrollment, a degree, certificate, or transfer goal and meet Satisfactory Academic Progress (SAP)



COOPERATIVE WORK EXPERIENCE

WOODLAND CAMPUS Mandatory Orientation Dates	Times and Rooms		N	LAKE COUNTY CAMPUS Nandatory Orientation Dates	Times and Rooms	
January, 14, 2020 (Tuesday) January 15, 2020 (Wednesday) January 17, 2020 (Friday) January 23, 2020 (Thursday)	5:30 p.m6:30 p.m. 12:00 p.m1:00 p.m. 5:30 p.m6:30 p.m. 5:00 p.m6:00 p.m.	Room 606 Room 606 Room 302 Room 606		January 16, 2020 (Thursday) January 21, 2020 (Tuesday) January 22, 2020 (Wednesday) January 22, 2020 (Wednesday) January 23, 2020 (Thursday) January 27, 2020 (Monday).m.6	12:00 p.m1:00 p.m. 12:00 p.m1:00 p.m. 12:00 p.m1:00 p.m. 5:00 p.m6:00 p.m. 12:00 p.m1:00 p.m. 5:00 p.m6:00 p.m.	Room 142A Room 142A Room 142A Room 142A Room 142A Room 142A
 Should I enroll in Occupational Work Experience or General Work Experience? Occupational Work Experience: To qualify, your college major, or career goal and your work must be related to be able to register for this type of work experience. General Work Experience: If your employment is not related to your major, or you have not declared a major at WCC, you may enroll in General Work Experience. Examples: 		 Steps to Enrolling: Student must be working in a paid or unpaid position. (NOTE: Students can only be enrolled in one CWEE course at a time and no other internships.) 				
Computer Major—Computer job		5. 6. 7.				
			OCCUPATIONAL WORK EXPERIENCE ENROLLMENTStudents can register for 1 to 4 units depending on the number of hours worked during the semester and if the work is paid or unpaid.PAID WORK (75 hrs/unit) Units Work hrs/semUNPAID WORK (60 hrs/unit) Units Work hrs/sem1 = 75 2 = 150 3 = 225 4 = 3001 = 60 2 = 120 3 = 180 4 = 240			

Miscellaneous Registration Information - Información de Registro Diverso

Adding a Course

Students can add classes through WebAdvisor through the **last day to add** for open classes. If a class is closed or waitlisted, permission of the instructor is required. Students with an ADD FORM signed by the instructor must register in person at the Admissions and Records Office by **January 17, 2020** for full-semester classes.

Dropping a Course

Students can drop a class through WebAdvisor or at Admissions and Records according to the **deadline dates** on the calendar on the back cover. Be aware of deadlines and meet with a counselor if you are unsure about dropping a course. If you receive Financial Aid, make sure you discuss this with Financial Aid before dropping as it will affect your Financial Aid status. Dropping a course is the **STUDENT'S RESPONSIBILITY**. Never assume that you will be dropped by an instructor.

Attendance

Attend the first class meeting of each class. If you can't attend, notify your instructor in advance. Without prior notification, you MAY be dropped and waitlisted students may be admitted in your place. A student MUST be registered in order to attend classes. It is YOUR responsibility to drop by the deadline to avoid paying fees or receiving a grade.

AB 540 and AB 2000 - Non-Resident Tuition Exemption

Non-residents who attended a California high school for three years and graduated from a California high school may apply for the AB 540or AB 2000 California Non-Resident Tuition Exemption. An official copy of the student's high school transcript must be presented when submitting the California Nonresident Tuition Exemption Form, available at the Admissions and Records Office or from the website at https://wcc.yccd.edu/admissions/forms. Non-residents who qualify for this exemption are not required to pay the non-resident tuition fee.

Wait Lists

If you place yourself on a waitlist, be sure to continuously check the waitlist through WebAdvisor to see if you have been added. When space becomes available, waitlisted students are automatically enrolled in waitlisted classes. However, this automatic process ends when classes begin. After that you must attend the first class meeting to request permission from the instructor to enroll. If the instructor gives you permission to add the course, you must take the signed ADD FORM to the Admissions and Records Office by January 17, 2020 (for full-term classes) to officially enroll and be permitted to attend the course.

Advisory Skills for Entry Level Courses

Many courses numbered between 1 and 99 carry credit/units which apply toward the associate degree and require college-level language and/or computation skills for successful participation. The courses are identified in the catalog and schedule with an "(L)", "(M)", or "(L)(M)" in the course description.

- State of California.
- California residents are those who have maintained legal residency status in California for one year and a day PRIOR to the first day of the semester.
- Non-Resident students interested in establishing California residency should understand that physical presence, proof of intent and financial independence must be met one full year and a day prior to the day before the semester begins. Residency will not be confirmed until the student provides documentation to meet the above criteria. The law requires that the student show no contrary intent, that is, he/she must not have maintained residence status in his/her former state (i.e., driver's license, taxes, car registration, etc.) The burden of proof rests with the student.

Non-Resident Tuition

Non-residents are required to pay a tuition fee in addition to the fees paid by California residents. Non-resident active duty military personnel stationed in California, and their dependents, are eligible for a tuition exemption, paying the same fees as California residents. Contact the Admissions and Records Office for more information.

Pass/No-Pass Grading

Some courses allow students to choose between letter grading (A, B, C, D, F) or Pass/No Pass (P/NP) grading for the course. The choice must be made by the student by submitting a Pass/No Pass form to the Admissions and Records office by **February 13, 2020** for full-term Fall classes. Choosing Pass/No Pass grading may affect degree, certificate, and transfer requirements. Discuss the consequences with a counselor prior to making this selection.

- -
- Non-Residents who attended a California High School for three years or more and graduated from a California high school may be eligible for AB 540 or AB 2000 Non-Resident tuition. If you qualify, you may be eligible for the California College Promise Grant (CCPG). If you did, please request a California Non-Resident tuition exemption request from the Admissions and Records Office or locate it on-line under Admissions Forms. You will need to provide official high school transcripts and follow the instructions listed on the form to see if you qualify.



COLLEGE POLICIES & PROGRAMS

Support Services & Special Programs

WCC offers a variety of student services to assist you in reaching your educational goals. These programs include:

- Admissions and Records
- Assessment Center
- A.S.W.C.C. Student Government
- Bookstore
- CalWORKs
- **Cooperative Agencies Resources for** Education (C.A.R.E.) Program
- Career & Transfer Center
- **Child Development Center**
- **Counseling Center**
- Department of Supportive Programs & Services (DSPS) - Academic Accommodations Center
- **Extended Opportunity Programs and**

- Services (EOP&S)
- **Financial Aid** First Year Experience
- Foster & Kinship Care Education (FKCE)
- Library/Media Services
- **Outreach and Recruitment**
- **Student Health Services**
- Student Success Center
- * MESA
 - * Reading and Writing Center (RAWC)
 - * Supplemental Instruction
- * Tutoring Center
- TRIO-SSS & TRIO-SSS-ESL

Course Repetition

Prerequisite Challenge

For specific information about each of these programs, their locations and hours of operation, please visit our WCC webpage at: www.yccd.edu and look under Resources. The WCC Catalog is available online and also

College Catalog & Policies

The Woodland Community College Catalog contains detailed course descriptions, suggested programs of study, a list of transferrable courses, degree and certificate requirements, and general college information. There are also a number of college policies that are important for students to know. These include, but are not limited to:

- Academic Dishonesty
 - Drug-Free/Smoke Free Campus Academic Honor Code Prerequisites/Corequisites
- Academic Probation/Dismissal
- Academic Renewal
- Catalog Rights Computer & Network Policy
- **Student Rights & Grievances** Transcripts

For more information about all the items listed above, please obtain a free copy of the catalog from the Admissions & Records Office, or view online at: wcc.yccd.edu/academics/catalog.

WCC Smoking Policy

In the interest of public health, Woodland Community College became a tobacco-free campus effective August 18, 2003.

Use of any form of tobacco is prohibited at all times in the following areas:

- On all grounds and in all buildings of the Woodland Community College Campus 1.1 and the Colusa County Campus.
- In or on any space, building, or classroom leased or rented by the college. 1.2
- In all vehicles owned or leased by the college. 1.3

This policy and these regulations apply to employees, students, visitors, and other persons who enter any Woodland Community College facility as described in paragraph one.

Smoking, or other use of tobacco, is prohibited within all Yuba Community College District buildings, including restrooms, dining areas, classrooms, laboratories, library, gymnasium, offices, and the theatre, along with any other interior building area, including quads.



YUBA COMMUNITY COLLEGE DISTRICT PARKING

Permit parking is enforced in all general lots between 6:00 am and 6:00 pm, Monday through Friday. All general lots require a properly displayed, valid permit during these times. All other parking regulations are enforced 24 hours a day, seven days a week. This includes designated staff spaces, handicap spaces, timed spaces, red zones, yellow zones, and areas not marked (no parking at any time).



Student Health Services Hours Tuesday 5:00pm-7:00pm Wednesday & Thursday 10:00am-1:00pm

Counseling Services: Wednesday 11:00am-1:00pm Walk-ins Welcome!




CommuniCare

Single Sign-On Portal

Use the Single Sign-on Portal to access WebAdvisor, your E-mail and Canvas.

- Single Sign-on allows you easy access to all of the sites
 - Self Service password management and recovery

Using Single Sign-on Portal:	Accessing Student E-mail:
Go to: login.yccd.edu	Go to login.yccd.edu
Log in:	Log into the Single Sign-on Portal
User Name = Student ID	Olick the student e-mail button
 Password = Your previously established password. If you are new to YCCD and have never logged in your default password schema is: First letter of your legal first name (UPPERCASE), + First letter of your legal last name (Lowercase), + Last 4 digits of your Social Security Number (if no SSN, then use the last 4 digits of Student ID), + The 2 digit designation of your birth month (e.g., April=04) 	Student e-mail information: Address = Student ID@go.yccd.edu Example: Name = John Doe Student ID = 0012345 Email Address = D0012345@go.yccd.edu





OLLEGE

Message from the President:

Welcome to Spring 2020 at Woodland Community College! Whether you are, or plan to attend the Woodland, Colusa or Lake Campus; we are delighted you have chosen our college to further your education. You will find that our professional support staff and faculty work hard to make sure you have a rewarding educational experience.

Our goal is to offer high quality student services and academic programs that will assist you in reaching your educational and career goals. If your plan is to earn a specialized certificate, an associate's degree, or transfer to a university, Woodland Community College has a program with your needs in mind. Please stop by one of our campuses or visit our website at www.wcc.yccd.edu for additional information about enrolling today.

You are only one degree away from success!

Mensaje del Presidente

Bienvenidos al Colegio Comunitario de Woodland, primavera 2020! Si planeas tomar clases en Woodland, Colusa o Lake, nos alegra que hayas escogido nuestro colegio para continuar tu educacion. Nuestro personal profesional y facultad trabajan arduamente para asegurarse que tengas una experiencia educacional positiva.

Nuestra meta es ofrecer servicios estudiantiles y programas academicos de alta calidad que te asistan a completar tus metas educacionales y laborales. Si planeas obtener un certificado en alguna especialidad, una carrera corta o transferirte a la universidad, nuestro colegio tiene un programa diseñado con tus necesidades en mente. Por favor visita nuestros planteles o nuestra pagina en internet www.wcc.yccd.edu para más detalles. Toma el siguiente paso hacia tu futuro;

art Pimentel

Art Pimentel, Ed.D. President, Woodland Community College

Important Dates - Fechas Importantes

JANUARY

13 Instruction begins for Spring 2020

- **Last day to add a class/register without special 17 permission for full-semester courses
- 24 **Last day to be eligible for a refund of enrollment, parking, health services fees, and nonresident tuition
- 24 **Last day to drop class(es) to prevent a "W" grade(s) on permanent record for full semester courses
- 27 Census Date for full-semester courses

FEBRUARY

13 **Last day to elect Pass/No Pass grading option

MARCH

Cal Grant Deadline-Free Application for Federal Student 2 Aid (FAFSA) completed and submitted to the federal government to determine Cal Grant eligibility and federal priority funding.

APRIL

- 15 Deadline to apply for Spring 2020 Graduation
- **Last day to drop class(es) with a "W" grade on 17 permanent record for full-semester courses

MAY

- 4-18 Limited extracurricular student activities
- 12-18 Final Exam Period
- 15 **Commencement Ceremony**
- Conclusions of Spring 2020 semester. 18
- 21 Grades due from instructors for Spring 2020 semester

JUNE

Closing date for international student application for Fall 15 2020

> **Dates apply to full-semester classes; short-term class dates will vary.

New & Continuing Student Registration

- Monday, November 18, 2019 Day 1 CalWORKs, DSPS, EOPS, Foster Youth and Veterans
- Day 2 Tuesday, November 19, 2019 Continuing students near graduation or transfer (verified by a counselor using a special priority form), Athletes, TRiO, Student **Government Officials**
- Day 3 Wednesday, November 20, 2019 Continuing students in Good Standing with 50-89.5 YCCD units
- Day 4 Thursday, November 21, 2019 Continuing students in Good Standing with 30-49.5 YCCD units,
- Friday, November 22, 2019 Day 5 Continuing students in Good Standing with 12-29.5 YCCD degree applicable units; Jump Start/Quick Reg
- Day 6 Monday, November 25, 2019 Continuing students in Good Standing with fewer than 12 YCCD units and first-time students who are fully matriculated
- Day 7 Tuesday, November 26, 2019 Students with more than 90 YCCD units (who are not near graduation/transfer), and Students on Probation
- Day 8 Wednesday, November 27, 2019 Students who have not fully matriculated (completed orientation, assessment, and student educational plan)
- Day 9 Monday, December 9, 2019 Dual enrollment students (for courses taught on college campus sites and high school sites)

LATE REGISTRATION FOR SPRING 2020

Students may add open Spring session classes on WebAdvisor through January 17, 2020.

Students may add open Spring session "short-term" classes on WebAdvisor before the first day of the class.

Holidays/Closures

January 20- Academic and Administrative Holiday Martin Luther King Day (Monday)

February 14 - Academic & Administrative Holiday Lincoln's Birthday Observance (Friday)

February 17 - Academic & Administrative Holiday Washington's Birthday Observance (Monday)

March 30-April 3 - Spring Recess - Academic Holiday's No classes (Monday-Friday) Campus Open Monday & Wednesday

March 31, April 2-3 - Administrative Holiday's Campus Closed (Tuesday, Thursday-Friday)

May 25 - Academic & Administrative Holiday-Memorial Day (Monday)

Closed classes require permission from the instructor to register. Students must take an ADD FORM signed by the instructor to the Admissions & Records Office to register and pay fees in person.

No importa de dónde eres, estamos contentos que seas nuestro vecino.

No matter where you are from, we're glad you're our neighbor.

